

17 June 2025

# Aurum hits 66m at 1.07 g/t gold from 33m at Boundiali's BD tenement

Aurum Resources (ASX: AUE) reports further shallow, wide gold intercepts at its 1.59Moz Boundiali Gold Project in Côte d'Ivoire as it continues a 100,000m drilling program at Boundiali in CY2025.

### Highlights

- Assay results from exploration diamond drilling (23 holes for 6,112.43m) at BDT1 deposit (eight holes for 2,665.95m) and BDT3 prospect (15 holes for 3,446.48m) on the Boundiali BD tenement have returned encouraging shallow, wide gold intercepts<sup>1</sup> including:
  - DSDD0190A
    - 66m @ 1.07 g/t Au² from 33m inc. 21.73m @ 1.01 g/t Au & 29m @ 1.46 g/t Au
  - DSDD0177
    - 71.72m @ 0.72 g/t Au from 187m inc. 6.50m @ 1.72 g/t Au
  - DSDD0182
    - > 3m @ 1.78 g/t Au from 95m inc. 1m @ 5.11 g/t Au
    - > 32m @ 0.76 g/t Au from 107m inc. 3m @ 3.73 g/t Au
    - 24m @ 0.78 g/t Au from 143m inc. 4m @ 3.02 g/t Au
- These results demonstrate the emerging potential and continued upside of the Boundiali project, with mineralisation remaining open along strike and at depth.
- Drilling is ongoing at BDT1 and BDT3, with more assays pending, as eight of Aurum's self-owned diamond rigs continue to drill at Boundiali, targeting 100,000m drilling in CY2025.
- Two MRE updates planned in CY2025 to grow the maiden 1.59Moz Boundiali Mineral Resource Estimate<sup>3</sup>.
- Aurum has commenced work on a Boundiali Pre-Feasibility Study, due for completion by end of CY2025.
- 30,000m drill program to commence this month at recently acquired Napié deposit, aiming to grow its existing 0.87Moz MRE<sup>4</sup>.
- Aurum is well-funded for continued exploration success, completing a \$35.6M private placement in May 2025<sup>5</sup>.

Aurum's Managing Director Dr. Caigen Wang said: "We're pleased to report further shallow, wide gold intercepts from BD Target 1 at Boundiali, highlighted by DSDD0190A, which reported wide, shallow intercepts down the hole including 66m @ 1.07 g/t Au from 33m (including 21.73m @ 1.01 g/t Au and 29m @ 1.46 g/t Au). These results are from drilling designed to upgrade Inferred Resources to Indicated, test the limits of known gold mineralisation, and incorporate previously unclassified mineralisation into the next MRE update.

Aurum is on track to complete its planned 100,000m diamond drilling program at Boundiali in 2025. These and other results will feed into two MRE updates; the first one expected in July 2025, which will incorporate these recent high-grade

<sup>&</sup>lt;sup>1</sup> Refer to

Table 1 for collar information and Table 2 for assay results for the BD drilling

<sup>&</sup>lt;sup>2</sup> Intercept calculated using 0.1 g/t Au cut-off grade and includes 4.16m set to zero grade (4 non-consecutive intervals not recovered due to poor ground conditions)

<sup>&</sup>lt;sup>3</sup> "Aurum delivers 1.6Moz Maiden JORC Resource at Boundiali Gold Project" released to the Australian Securities Exchange on 30 December 2024 and amended on 31 December 2024 and available to view on www.asx.com.au

<sup>&</sup>lt;sup>4</sup> "Napié Project Listing Rule 5.6 Disclosure (Amended)" released to the Australian Securities Exchange on 4 February 2025 and available to view on www.asx.com.au.

<sup>&</sup>lt;sup>5</sup> ASX release dated 7 May 2025, Aurum to raise \$35.6 million from strategic investment



intercepts, building on the current 1.59Moz Boundiali MRE. The second update due in late CY2025 will include results from ongoing drilling at the **BD**, **BM**, and **BST** deposits, and numerous untested gold-in-soil anomalies.

Our expanding in-house drilling fleet, growing to 10 Aurum-owned rigs, provides cost-effective and accelerated exploration. This underpins our objective of significant resource growth at Boundiali in 2025 and supports the Pre-Feasibility Study (**PFS**) expected by year-end 2025.

At the Napié project, a 30,000m diamond drilling program is planned for 2025, targeting expansion of the current 0.87Moz MRE. This program will commence before the end of June 2025, with an updated Napié MRE anticipated by year-end 2025.

With a combined 2.5Moz of gold across Boundiali and Napié, and substantial drilling programs underway, Aurum is well-positioned for significant resource growth and value creation in 2025."

### **BD - Latest Drill Results**

Aurum is reporting new assay results from diamond drilling (23 holes for 6,112.43m) at both the **BDT1** deposit (eight holes for 2,665.95m) and **BDT3** prospect (15 holes for 3,446.48m) on Boundiali's **BD** tenement, where Aurum holds an 80% project interest<sup>6</sup>. Best assay results from the new drilling includes<sup>7</sup>:

### BD Target 1 (BDT1)

- 12m @ 0.53 g/t Au from 394m inc. 3m @ 1.04 g/t Au (DSDD0173A)
- 71.72m @ 0.72 g/t Au from 187m inc. 6.50m @ 1.72 g/t Au (DSDD0177)
- 2m @ 0.87 g/t Au from 384m inc. 1m @ 1.32 g/t Au (DSDD0178)
- 12m @ 0.94 g/t Au from 79m inc. 2m @ 3.01 g/t Au (DSDD0182)
- 3m @ 1.78 g/t Au from 95m inc. 1m @ 5.11 g/t Au
- 32m @ 0.76 g/t Au from 107m inc. 3m @ 3.73 g/t Au
- 24m @ 0.78 g/t Au from 143m inc. 4m @ 3.02 g/t Au
- 33.52m @ 0.81 g/t Au from 5.48m inc. 5m @ 2.18 g/t Au
- 39m @ 0.87 g/t Au from 241m inc. 5m @ 1.71 g/t Au (DSDD0184)
- 4.59m @ 3.26 g/t Au from 34m inc. 0.59m @ 21.38 g/t Au (DSDD0186)
- 2.40m @ 0.94 g/t Au from 98m inc. 1m @ 1.13 g/t Au (DSDD0188)
- 66m @ 1.07 g/t Au<sup>8</sup> from 33m inc. 21.73m @ 1.01 g/t Au & 29m @ 1.46 g/t Au (DSDD0190A)

# BD Target 3 (BDT3)

- 2m @ 0.23 g/t Au from 161m (DSDD0159)
- 5m @ 1.24 g/t Au from 264m inc. 4.10m @ 1.40 g/t Au (DSDD0161)
- 4m @ 0.31 g/t Au from 175m (DSDD0164)
- 9m @ 0.95 g/t Au from 138m inc. 4m @ 1.84 g/t Au (DSDD0167)
- 1m @ 0.30 g/t Au from 180m (DSDD0168)

Keier to

<sup>&</sup>lt;sup>6</sup> Refer to About Aurum's Boundiali Gold Project

<sup>7</sup> Refer to

Table **1** for collar information and Table 2 for full assay results for the new drilling

<sup>8</sup> Interval calculated using 0.1 g/t Au cut-off grade and includes 4.16m set to zero grade (4 non-consecutive intervals not recovered due to poor ground conditions)



- 6m @ 0.53 g/t Au from 149m inc. 1m @ 2.44 g/t Au (DSDD0169)
- 11m @ 0.57 g/t Au from 211m inc. 0.60m @ 2.69 g/t Au (DSDD0170)
- 8.34 m @ 1.95 g/t Au from 132.66m inc. 5.54 m @ 2.88 g/t Au (DSDD0171)
- 9 m @ 0.32 g/t Au from 56 m inc. 0.70 m @ 1.08 g/t Au (DSDD0175)
- 3.60m @ 0.49 g/t Au from 77m inc. 0.70m @ 1.18 g/t Au (DSDD0176)
- 1m @ 0.95 g/t Au from 80m (DSDD0183)
- 1.50m @ 0.73 g/t Au from 0m (DSDD0185).

These new results are in addition to diamond holes drilled and reported by Aurum at BD, which include:

- 83m @ 4.87 g/t Au from 106m inc. 6.29m @ 34.94 g/t Au & 8m @ 14.81 g/t Au (DSDD0148)
- 12m @ 22.02 g/t Au from 145m inc. 2m @ 35.59 g/t Au & 7m @ 27.50 g/t Au (DSDD0136 BDT3 outside MRE)
- 89m @ 2.42 g/t Au from 213m inc. 7m @ 14.46 g/t Au & 6m @ 9.01 g/t Au (DSDD0150)
- 73m @ 2.15g/t Au from 172m inc. 4m @ 18.63g/t Au (DSDD0012)
- 22.71m @ 4.78 g/t Au from 177.59m inc. 5.41m @ 12.66 g/t Au & 10m @ 3.60 g/t Au (DSDD0162 BDT3 outside MRE)
- 90m @ 1.16 g/t Au from 143m inc. 51m @ 1.04 g/t Au and 35m @ 1.47 g/t Au (DSDD0050)
- 59m @ 1.42 g/t Au from 68m inc. 13m @ 3.92 g/t Au (DSDD0010)
- 36m @ 2.53 g/t Au from 104m inc. 16m @ 5.03 g/t Au (DSDD0011)
- 4m @ 22.35 g/t Au from 226m (173m below surface) (DSDD0004)
- 12.22m @ 14.56 g/t Au from 275m inc. 1m @ 163.42 g/t Au (DSDD0051)
- 34m @ 2.32 g/t Au from 56m inc. 9m @ 5.44 g/t Au (DSDD0157)
- 69m @ 1.05 g/t Au from 195m inc. 12m @ 2.28 g/t Au (DSDD0060A)
- 40m @ 1.03 g/t Au from 136m inc. 5m @ 1.70 g/t Au (DSDD0076).

The **BDT1** gold deposit and BDT3 gold prospect lie within an underexplored **13km by 3km mineralised corridor**. Gold mineralisation is hosted in a thick, north-south trending sandstone unit, positioned between hanging wall and footwall volcano-sedimentary rocks. The gold which is free milling<sup>10</sup> is associated with fine disseminated pyrite and an alteration assemblage of hematite, silica, chlorite, tourmaline, quartz veinlets, albite, and carbonate.

Drilling is ongoing at **BDT1** and **BDT3** with more assays pending. True widths for these shallow, wide gold intercepts are estimated at about 65% - 80% of reported downhole lengths.

Details of drill collar location and assay results for the new drilling at **BDT1** and **BDT3** is provided in Table 1 and Table 2 respectively. Plans showing location of the Boundiali Gold Project and the assay results are presented in the following figures (general locations in Figure 1 and Figure 2, project details in Figure 3, plans showing assay results in Figure 4 and Figure 6, example cross sections are presented in Figure 5 and Figure 7).

Gold mineralisation remains open along strike and at depth on all deposit and prospects at Boundiali Gold Project. With Aurum's 100,000m drilling program ongoing in CY 2025, further work is planned to follow up these encouraging results.

-

<sup>9</sup> Refer to Compliance Statement for details on previous reporting on ASX

 $<sup>^{10}</sup>$  ASX release dated 23 Dec 2024, AUE achieves in excess of 95% gold recoveries from Boundiali



## **Next Steps:**

- Aggressive cost-effective exploration at Boundiali: Aurum is committed to a large-scale exploration program at Boundiali. This includes:
  - o **100,000m diamond drilling**<sup>11</sup>: Up to eight diamond drill rigs will complete 100,000m of drilling at Boundiali in CY2025. The program has multiple aims:
    - Increase the size and confidence of current resources at BST, BD, and BM (40,000m).
    - Advance known prospects (30,000m) for incorporation into two planned MRE updates in 2025
    - Target new prospects identified through soil anomalies and geological mapping to drive resource growth into 2026 (30,000m).
  - Resource expansion: Drilling aims to expand the known resources at the BST, BD, and BM deposits.
  - New discoveries: Exploration and scout drilling is planned on BD, BM and BST tenements to test new targets and create a pipeline of new discoveries to flow into resource growth.
- Boundiali resource updates: Aurum plans to deliver two MRE updates for Boundiali in CY2025.
- Napié resource expansion: A 30,000m diamond drilling program is planned for the Napié project in CY2025 to expand the existing 0.87Moz resource. An updated MRE for Napié is expected by year-end.
- **Pre-Feasibility Study:** Aurum is working towards completing an open pit PFS for the Boundiali Gold Project by the end of CY2025. This will provide an evaluation of the project's economics and technical feasibility.
- **Continued growth:** With a strong financial position backed by the recent \$35.6M private placement<sup>4</sup>, Aurum is well-funded to execute these exploration and development plans. The company remains focused on delivering value for shareholders through resource growth and project advancement.

This update has been authorised by the Board of Aurum Resources Limited.

**ENDS** 

<sup>11</sup> This program is indicative only and subject to change based on operational requirements and exploration results. Meterage allocations may be adjusted as new information becomes available. Investors should refer to company announcements for updates on the drilling program and be aware of the inherent risks associated with mineral exploration.



### FORWARD-LOOKING STATEMENTS

This ASX release contains forward-looking statements about Aurum Resources Limited's exploration activities, drilling programs, and potential Mineral Resource Estimate at the Boundiali and Napié Gold Projects. These statements are based on current expectations and are subject to risks and uncertainties inherent in mineral exploration and mining. Factors that could cause actual results to differ materially include exploration risks, drilling results, resource estimation, gold prices, operational risks, regulatory changes, and broader economic conditions. Investors should not place undue reliance on these forward-looking statements.

#### **COMPETENT PERSON'S STATEMENT**

The information in this release that relates to Exploration Targets and Exploration Results is based on information compiled by Mr Mark Strizek, a Competent Person who is a Member of The Australasian Institute of Mining and Metallurgy. Mr Strizek has been a non-executive Director of the Company since 1 February 2024 and joined as an executive Director on 1 June 2024. Mr Strizek has sufficient experience that is relevant to the style of mineralisation and type of deposit under consideration and to the activity being undertaking to qualify as a Competent Person as defined in the 2012 edition of the "Australasian Code for Reporting of Exploration Results, Mineral Resources and Ore Reserves". Mr Strizek consents to the inclusion in the announcement of the matters based on his information in the form and context in which it appears. Additionally, Mr Strizek confirms that the entity is not aware of any new information or data that materially affects the information contained in the ASX releases referred to in this presentation.

### **COMPLIANCE STATEMENT**

The information in this report that relates to Boundiali Mineral Resources is extracted from the announcement "Aurum delivers 1.6Moz Maiden JORC Resource at Boundiali Gold Project" released to the Australian Securities Exchange on 30 December 2024 and amended on 31 December 2024 and available to view on www.asx.com.au. The Company confirms that it is not aware of any new information or data that materially affects the information included in the original market announcement and, in the case of estimates of Mineral Resources, that all material assumptions and technical parameters underpinning the estimates in the relevant market announcement continue to apply and have not materially changed. The Company confirms that the form and context in which the Competent Person's findings are presented have not been materially modified from the original market announcement.

The information in this report that relates to Napié Mineral Resources is extracted from the announcement "Napié Project Listing Rule 5.6 disclosure" released to the Australian Securities Exchange on 4 February 2025 and available to view on www.asx.com.au. The Company confirms that it is not aware of any new information or data that materially affects the information included in the original market announcement and, in the case of estimates of Mineral Resources, that all material assumptions and technical parameters underpinning the estimates in the relevant market announcement continue to apply and have not materially changed. The Company confirms that the form and context in which the Competent Person's findings are presented have not been materially modified from the original market announcement.

This report contains information extracted from ASX market announcements reported in accordance with the 2012 edition of the "Australasian Code for Reporting of Exploration Results, Mineral Resources and Ore Reserves" ("2012 JORC Code") and available for viewing at www.asx.com.au and includes results reported previously and published on ASX platform:

```
27 May 25, AUE expands Boundiali Gold Project exploration ground (ASX:AUE)
21 May 25, AUE hits 34m @ 2.32g/t gold from 56m @ Boundiali BD tenement (ASX:AUE)
```

13 May 25. Assay Results at Boundiali BM Tenement (Amended) (ASX:AUE)

13 May 25. Aurum hits 73.10 a/t gold at Boundiali BM tenement (ASX:AUE)

07 May 2025, Aurum to raise \$35.6 million from strategic investment (ASX:AUE) 16 Apr 2025, AUE hits 89m @ 2.42 g/t gold at 1.59Moz Boundiali Project (ASX:AUE)

08 Apr 2025, AUE to start diamond drilling at Boundiali South tenement (ASX:AUE)

31 Mar 2025, AUE to commence environmental study - Boundiali Gold Project (ASX:AUE)

27 Mar 2025, Aurum hits 83m@4.87 q/t Au at 1.59Moz Boundiali Project (ASX:AUE) 19 Mar 2025, Hits 4m at 54.64 g/t Au outside 1.59Moz Boundiali MRE area (ASX:AUE)

14 Mar 2025, Half Yearly Report and Accounts (ASX:AUE)

7 Mar 25, Investor Presentation March 2025 (ASX:AUE)

6 Mar 25, AUE Completes Acquisition of Mako Gold Limited (ASX:AUE)

27 Feb 25, 12m at 22.02g/t from 145m outside 1.59Moz Boundiali MRE area (ASX:AUE)

21 Feb 2025. 8m at 8.23a/t from 65m outside 1.59Moz Boundiali MRE area (ASX:AUE) 4 Feb 2025, Napié Project Listing Rule 5.6 Disclosure (Amended) (ASX:AUE)

3 Feb 2025, Mako Takeover Offer Closes (ASX:AUE)

31 Jan 2025, Drill Collar Table Addendum (ASX:AUE)

31 Jan 2025, Change in substantial holding for MKG (ASX:AUE)

31 Jan 2025, Quarterly Activities/Appendix 5B Cash Flow Report (ASX:AUE)

30 Jan 2025, Aurum hits 150 g/t gold at Boundiali, Cote d'Ivoire (ASX:AUE)

29 Jan 2025, MKG - Suspension of Trading and Delisting From ASX (ASX:AUE) 24 Jan 2025, Compulsory Acquisition Notice Mako Takeover (ASX:AUE)

24 Jan 2025, Non-Binding MoU with SANY Heavy Equipment Co (ASX:AUE)

23 Jan 2025, Change in substantial holding for MKG (ASX:AUE) 9 Jan 2025. Best and Final offer for Mako Gold Limited (ASX:AUE)

31 Dec 2024, Boundiali Project Maiden Resource delivers 1.6 Moz (amended) (ASX:AUE)

30 Dec 2024, Boundiali Gold Project Maiden Resource delivers 1.6 Moz (ASX:AU)

24 Dec 2024, Change in substantial holding for MKG (ASX:AUE)

23 Dec 2024, AUE achieves in excess of 95% gold recoveries from Boundiali (ASX:AUE)

18 Dec 2024, Aurum hits 277 q/t gold at Boundiali BM Target 3

13 Dec 2024, Change of Directors and Addition of Joint Company Secretary (ASX:AUE & ASX:MKG)

6 Dec 2024, AUE receives firm commitments for A\$10 million placement (ASX:AUE)

29 Nov 2024, Aurum earns 80% interest in Boundiali BM tenement (ASX:AUE)



28 Nov 2024, AUE appoints Mr. Steve Zaninovich as Non-Executive Director (ASX:AUE)

22 Nov 2024, AUE Declares Takeover Offer for all MKG Shares Unconditional (ASX:AUE)

15 Nov 2024, Supplementary Bidders Statement (ASX:AUE)

11 Nov 2024, Aurum hits 36 g/t gold at BM T1 of 2.5km strike (ASX:AUE)

30 Oct 2024, Bidders Statement (ASX:AUE)

16 Oct 2024, Recommended Takeover of Mako Gold By Aurum Resources (ASX:AUE)

09 Sep 2024, Aurum earns 51% interest in Boundiali BM tenement (ASX:AUE)

05 Sep 2024, AUE hits 40m at 1.03 g/t gold at Boundiali BD Target 1 (ASX:AUE)

03 Sep 2024, Boundiali South Exploration Licence Renewed (ASX:AUE)

07 Aug 2024, Aurum to advance met studies for Boundiali Gold Project (ASX:AUE) 22 July 2024, Prelim metallurgical tests deliver up to 99% gold recovery (ASX:AUE)

17 June 2024, Aurum hits 69m at 1.05 g/t gold at Boundiali BD Target 1 (ASX:AUE)

28 May 2024, AUE hits 163 g/t gold in 12m @ 14.56 g/t gold at BD Target 1 (ASX:AUE) 24 May 2024, Aurum hits 74m @ 1.0 g/t gold at Boundiali BD Target 2 (ASX:AUE)

15 May 2024, Aurum expands Boundiali Gold Project footprint (ASX:AUE)

10 May 2024, AUE hits 90m @ 1.16 g/t gold at Boundiali BD Target 1 (ASX:AUE)

01 May 2024, Aurum Appoints Country Manager in Côte d'Ivoire (ASX:AUE)

23 April 2024, AUE drilling hits up to 45 g/t gold at Boundiali BD Target 2 (ASX:AUE)

19 March 2024, AUE signs binding term sheet for 100% of Boundiali South (ASX:AUE)

12 March 2024, AUE hits 73m at 2.15g/t incl 1m at 72g/t gold at Boundiali (ASX:AUE) 01 March 2024, Aurum hits 4m at 22 g/t gold in Boundiali diamond drilling (ASX:AUE)

22 January 2024, Aurum hits shallow, wide gold intercepts at Boundiali, Côte d'Ivoire (ASX: AUE)

21 December 2023, Rapid Drilling at Boundiali Gold Project (ASX.AUE)

21 November 2023, AUE Acquisition Presentation (ASX.AUE)

announcements.

21 June 2021, Notice of General Meeting/Proxy Form (MSR.ASX)

21 May 2021, PlusOr to Acquire 6194 sq kms Ground Position in Côte d'Ivoire (MSR.ASX)

22 August 2019, Boundiali RC Drill Results Continue to Impress (PDI.ASX)

15 July 2019, RC, Trench Results Grow Boundiali Potential In Côte D'Ivoire (PDI.ASX)

27 May 2019, New Drill Results Strengthen Boundiali Project Côte D'Ivoire (PDI.ASX

16 January 2019, PDI-Toro JV Sharpens Focus with Major Drilling Program (PDI.ASX)

26 November 2018, Boundiali North - Large Coherent Gold Anomalies in 14km Zone (PDI.ASX)

The Company confirms that it is not aware of any new information or data that materially affects the information included in the previous



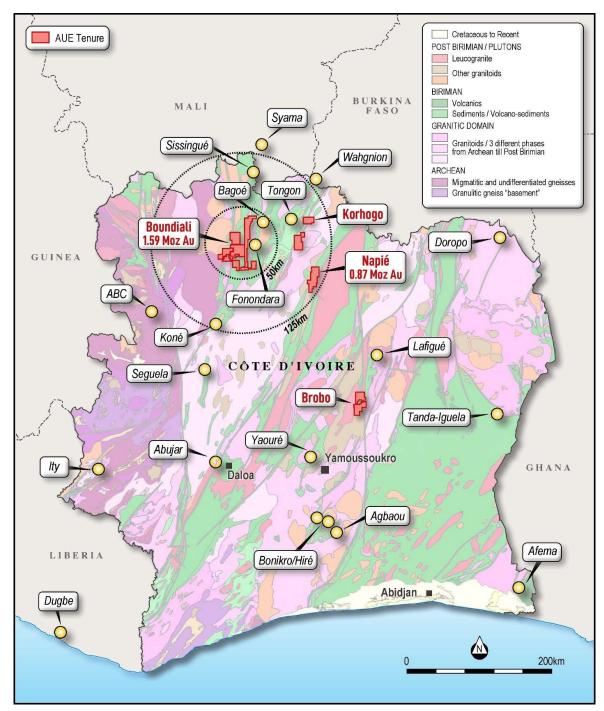


Figure 1: Location of Aurum's projects in Côte d'Ivoire



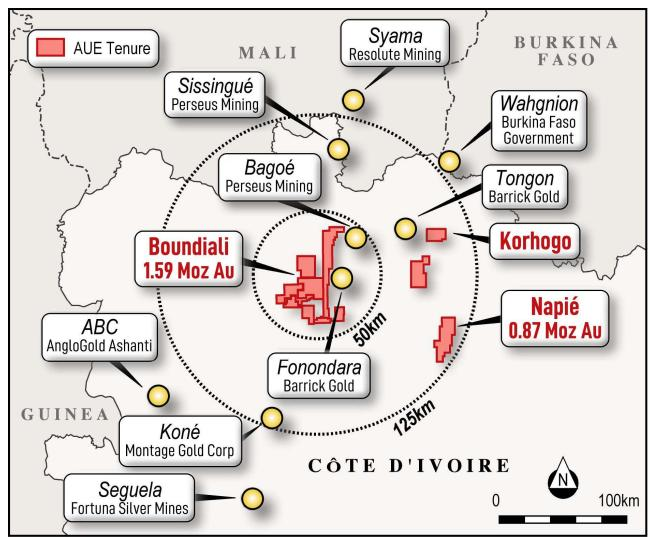


Figure 2: Location of Aurum's Boundiali and Napié gold projects in Côte d'Ivoire



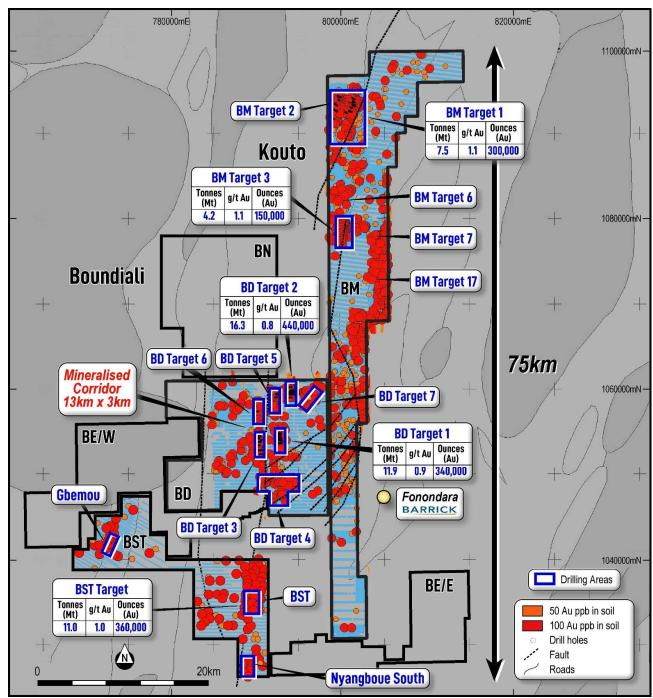


Figure 3: Aurum's Boundiali Gold Project



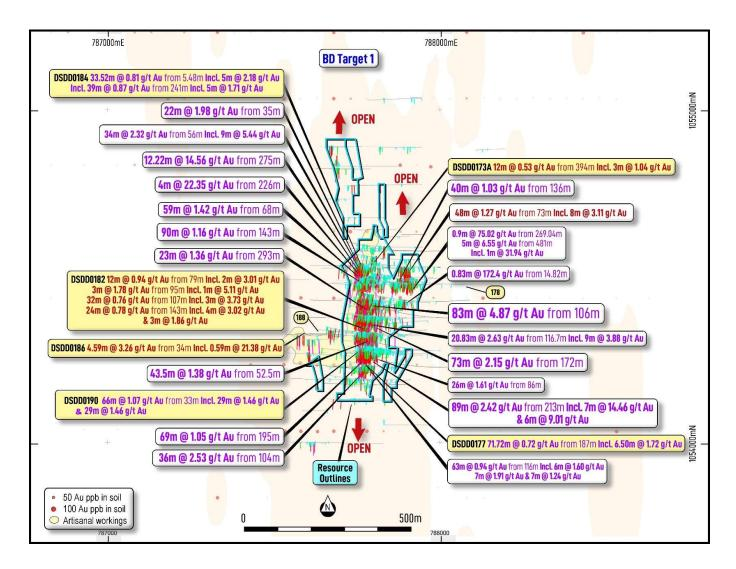


Figure 4: BD tenement plan view showing new drilling results (yellow) at BD Target 112

-

<sup>&</sup>lt;sup>12</sup> Only showing intercepts greater than 5 gold gram metres. Full details of assays making up intercepts included in results table.



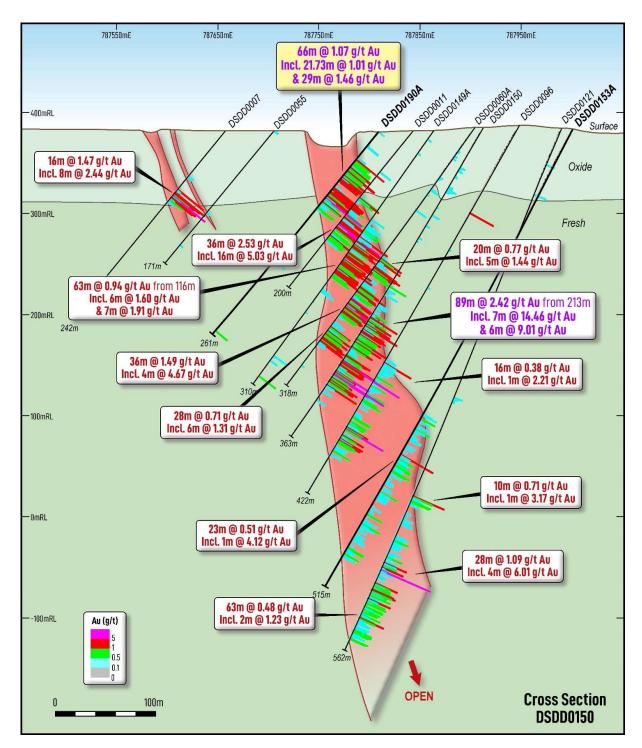


Figure 5: Cross Section looking north (+/-25m) showing new drill results DSDD0190A - BD Target 1



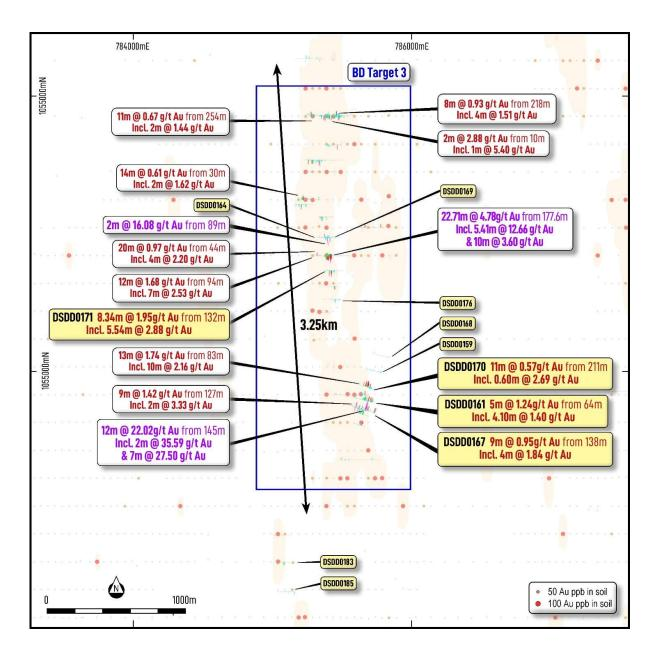


Figure 6: BD tenement plan view showing new drilling results (yellow) at BD Target 3<sup>13</sup>

.

 $<sup>^{13}</sup>$  Only showing intercepts greater than 5 gold gram metres. Full details of assays making up intercepts included in results table.



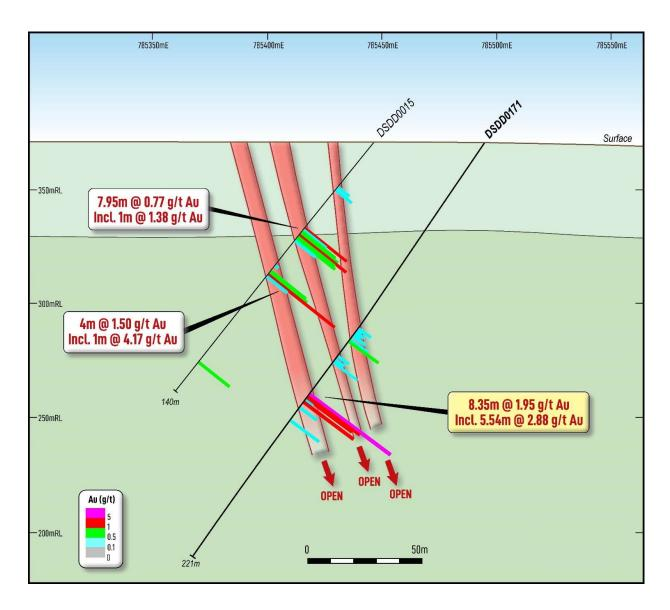


Figure 7: Cross Section looking north (+/-25m) showing new drill results DSDD0171 – **BD** Target 3



**Table 1: Drill Collar Information** 

| Hole ID   | UTM East | UTM North | Elevation<br>(m) | Depth (m) | Azi deg | Dip deg | Deposit  | Туре |
|-----------|----------|-----------|------------------|-----------|---------|---------|----------|------|
| DSDD0173A | 788,002  | 1,054,527 | 393              | 477.15    | 270     | -60     | BDT1     | DD   |
| DSDD0177  | 787,900  | 1,054,225 | 383              | 325.00    | 270     | -60     | BDT1     | DD   |
| DSDD0178  | 788,100  | 1,054,475 | 390              | 650.10    | 270     | -65     | BDT1     | DD   |
| DSDD0182  | 787,850  | 1,054,325 | 383              | 337.00    | 270     | -55     | BDT1     | DD   |
| DSDD0184  | 787,900  | 1,054,525 | 393              | 331.90    | 270     | -55     | BDT1     | DD   |
| DSDD0186  | 787,602  | 1,054,324 | 384              | 138.00    | 270     | -60     | BDT1     | DD   |
| DSDD0188  | 787,650  | 1,054,325 | 383              | 146.00    | 270     | -55     | BDT1     | DD   |
| DSDD0190A | 787,809  | 1,054,272 | 380              | 260.80    | 270     | -50     | BDT1     | DD   |
| Sub total |          |           |                  | 2,665.95m |         |         | 8 holes  |      |
| DSDD0159  | 785,669  | 1,053,018 | 373              | 201.10    | 105     | -50     | BDT3     | DD   |
| DSDD0161  | 785,546  | 1,052,822 | 378              | 313.80    | 105     | -55     | BDT3     | DD   |
| DSDD0164  | 785,303  | 1,053,964 | 381              | 249.80    | 90      | -60     | BDT3     | DD   |
| DSDD0167  | 785,640  | 1,052,728 | 380              | 158.25    | 105     | -55     | BDT3     | DD   |
| DSDD0168  | 785,715  | 1,053,129 | 371              | 200.20    | 105     | -50     | BDT3     | DD   |
| DSDD0169  | 785,492  | 1,053,962 | 379              | 250.19    | 270     | -55     | BDT3     | DD   |
| DSDD0170  | 785,573  | 1,052,919 | 375              | 247.30    | 105     | -55     | BDT3     | DD   |
| DSDD0171  | 785,495  | 1,053,724 | 370              | 221.30    | 270     | -55     | BDT3     | DD   |
| DSDD0175  | 785,471  | 1,053,613 | 369              | 251.19    | 270     | -55     | BDT3     | DD   |
| DSDD0176  | 785,487  | 1,053,519 | 367              | 254.15    | 270     | -55     | BDT3     | DD   |
| DSDD0179  | 785,472  | 1,053,319 | 366              | 253.20    | 270     | -55     | BDT3     | DD   |
| DSDD0180  | 785,114  | 1,051,824 | 384              | 201.50    | 270     | -55     | BDT3     | DD   |
| DSDD0181  | 785,412  | 1,053,423 | 367              | 190.00    | 270     | -55     | BDT3     | DD   |
| DSDD0183  | 785,124  | 1,051,628 | 385              | 224.50    | 270     | -55     | BDT3     | DD   |
| DSDD0185  | 785,152  | 1,051,419 | 390              | 230.00    | 270     | -55     | BDT3     | DD   |
| Sub total |          |           |                  | 3,446.48m |         |         | 15 holes |      |
| Total     |          | _         |                  | 6,112.43m |         |         | 23 holes |      |



Table 2: Significant assay results for holes reported in this release for BD14

| Hole ID  | From   | То     | Interval | Au<br>(ppm) | Sig Int > 0.2 g/t Au | m*g/t Au<br>(gpm) | Sig Int >1 g/t Au       |
|----------|--------|--------|----------|-------------|----------------------|-------------------|-------------------------|
|          | 2.15   | 3.00   | 0.85     | 0.12        |                      | (8)***/           |                         |
|          | 3.00   | 3.66   | 0.66     | 0.14        |                      |                   |                         |
|          | 13.50  | 14.32  | 0.82     | 0.12        |                      |                   |                         |
|          | 34.00  | 35.00  | 1.00     | 0.10        |                      |                   |                         |
|          | 39.00  | 40.00  | 1.00     | 0.13        |                      |                   |                         |
|          | 40.00  | 41.00  | 1.00     | 0.11        |                      |                   |                         |
|          | 75.00  | 76.00  | 1.00     | 0.23        | 1.00 m @ 0.23 g/t Au | 0.2               |                         |
| DSDD0159 | 132.00 | 133.00 | 1.00     | 0.26        | 1.00 m @ 0.26 g/t Au | 0.3               |                         |
|          | 156.55 | 157.50 | 0.95     | 0.23        | 0.95 m @ 0.23 g/t Au | 0.2               |                         |
|          | 159.00 | 160.00 | 1.00     | 0.21        | 1.00 m @ 0.21 g/t Au | 0.2               |                         |
|          | 161.00 | 162.00 | 1.00     | 0.26        |                      |                   |                         |
|          | 162.00 | 163.00 | 1.00     | 0.21        | 2.00 m @ 0.23 g/t Au | 0.5               |                         |
|          | 163.00 | 164.00 | 1.00     | 0.16        |                      |                   |                         |
|          | 164.00 | 165.00 | 1.00     | 0.11        |                      |                   |                         |
|          | 168.00 | 169.20 | 1.20     | 0.11        |                      |                   |                         |
|          | 80.00  | 81.00  | 1.00     | 0.67        | 1.00 m @ 0.67 g/t Au | 0.7               |                         |
|          | 81.00  | 82.00  | 1.00     | 0.16        |                      |                   |                         |
|          | 82.00  | 83.00  | 1.00     | 0.14        |                      |                   |                         |
|          | 93.00  | 94.00  | 1.00     | 0.15        |                      |                   |                         |
|          | 165.90 | 167.00 | 1.10     | 0.21        | 1.10 m @ 0.21 g/t Au | 0.2               |                         |
|          | 173.00 | 173.60 | 0.60     | 0.24        | 0.60 m @ 0.24 g/t Au | 0.1               |                         |
|          | 217.00 | 218.00 | 1.00     | 0.16        |                      |                   |                         |
|          | 218.00 | 219.00 | 1.00     | 0.47        | 1.00 m @ 0.47 g/t Au | 0.5               |                         |
|          | 219.00 | 220.40 | 1.40     | 0.17        |                      |                   |                         |
|          | 264.00 | 264.90 | 0.90     | 0.52        |                      |                   |                         |
|          | 264.90 | 266.00 | 1.10     | 1.25        |                      |                   |                         |
|          | 266.00 | 267.00 | 1.00     | 0.92        | 5.00 m @ 1.24 g/t Au | 6.2               | 4.10 m @ 1.40 g/t Au    |
|          | 267.00 | 268.00 | 1.00     | 0.51        |                      |                   | 4.10 III @ 1.40 g/ t Au |
| DSDD0161 | 268.00 | 269.00 | 1.00     | 2.92        |                      |                   |                         |
| 03000101 | 269.00 | 269.80 | 0.80     | 0.17        |                      |                   |                         |
|          | 276.00 | 277.21 | 1.21     | 0.23        |                      |                   |                         |
|          | 277.21 | 277.90 | 0.69     | 0.06        |                      |                   |                         |
|          | 277.90 | 279.00 | 1.10     | 1.32        | 5.00 m @ 0.69 g/t Au | 3.5               | 2.10 m @ 1.32 g/t Au    |
|          | 279.00 | 280.00 | 1.00     | 1.33        |                      | <u> </u>          | 2.10 III @ 1.02 g, t Au |
|          | 280.00 | 281.00 | 1.00     | 0.37        |                      |                   |                         |
|          | 281.00 | 282.00 | 1.00     | 0.19        |                      |                   |                         |
|          | 289.00 | 290.00 | 1.00     | 0.26        |                      |                   |                         |
|          | 290.00 | 291.00 | 1.00     | 0.01        |                      |                   |                         |
|          | 291.00 | 292.00 | 1.00     | 0.13        | 5.00 m @ 0.54 g/t Au | 2.7               |                         |
|          | 292.00 | 293.00 | 1.00     | 0.50        |                      |                   |                         |
|          | 293.00 | 294.00 | 1.00     | 1.81        |                      |                   | 1.00 m @ 1.81 g/t Au    |
|          | 301.00 | 302.20 | 1.20     | 0.15        |                      |                   |                         |
|          | 302.20 | 303.00 | 0.80     | 0.61        | 0.80 m @ 0.61 g/t Au | 0.5               |                         |
|          | 22.07  | 23.00  | 0.93     | 0.11        |                      |                   |                         |
|          | 53.00  | 54.00  | 1.00     | 0.13        |                      |                   |                         |
|          | 54.00  | 55.00  | 1.00     | 0.27        | 1.00 m @ 0.27 g/t Au | 0.3               |                         |
| DSDD0164 | 138.00 | 139.00 | 1.00     | 1.04        | 1.00 m @ 1.04 g/t Au | 1.0               | 1.00 m @ 1.04 g/t Au    |
|          | 148.00 | 149.00 | 1.00     | 0.38        | 1.00 m @ 0.38 g/t Au | 0.4               |                         |
|          | 149.00 | 150.00 | 1.00     | 0.19        |                      |                   |                         |
|          | 159.00 | 160.00 | 1.00     | 0.15        | 100 0000 5           | 1.2               |                         |
|          | 175.00 | 176.00 | 1.00     | 0.37        | 4.00 m @ 0.31 g/t Au | 1.2               |                         |

 $^{\rm 14}$  0.2 g/t Au cut off used with 3m internal dilution and no top cut applied



| Hole ID    | From             | То               | Interval     | Au<br>(ppm)         | Sig Int > 0.2 g/t Au   | m*g/t Au<br>(gpm) | Sig Int >1 g/t Au      |
|------------|------------------|------------------|--------------|---------------------|------------------------|-------------------|------------------------|
|            | 176.00           | 177.00           | 1.00         | 0.20                |                        | 101 /             |                        |
|            | 177.00           | 178.00           | 1.00         | 0.32                |                        |                   |                        |
|            | 178.00           | 179.00           | 1.00         | 0.35                |                        |                   |                        |
|            | 179.00           | 180.00           | 1.00         | 0.17                |                        |                   |                        |
|            | 192.00           | 192.85           | 0.85         | 0.19                |                        |                   |                        |
|            | 192.85           | 194.00           | 1.15         | 0.15                |                        |                   |                        |
|            | 194.00           | 195.00           | 1.00         | 0.53                | 1.00 m @ 0.53 g/t Au   | 0.5               |                        |
|            | 201.00           | 202.00           | 1.00         | 0.28                | 1.00 m @ 0.28 g/t Au   | 0.3               |                        |
|            | 202.00           | 203.00           | 1.00         | 0.11                |                        |                   |                        |
|            | 1.00<br>2.00     | 2.00<br>3.00     | 1.00         | 0.17<br>0.21        | 1.00 m @ 0.21 g/t Au   | 0.2               |                        |
|            | 4.50             | 6.00             | 1.50         | 0.21                | 1.00 III @ 0.21 g/t Au | 0.2               |                        |
|            | 6.00             | 6.68             | 0.68         | 0.14                |                        |                   |                        |
|            | 74.00            | 75.00            | 1.00         | 0.19                |                        |                   |                        |
|            | 96.00            | 97.00            | 1.00         | 0.54                | 1.00 m @ 0.54 g/t Au   | 0.5               |                        |
|            | 137.00           | 138.00           | 1.00         | 0.17                | 2.00 C 2.00 . 8/ 0.10  |                   |                        |
|            | 138.00           | 139.00           | 1.00         | 0.52                |                        |                   |                        |
| DSDD0167   | 139.00           | 140.00           | 1.00         | 0.09                |                        |                   |                        |
|            | 140.00           | 141.00           | 1.00         | 2.24                |                        | 1                 |                        |
|            | 141.00           | 141.54           | 0.54         | 0.05                |                        |                   | 4.00 @ 4.04/+ 4        |
|            | 141.54           | 143.00           | 1.46         | 0.78                | 9.00 m @ 0.95 g/t Au   | 8.6               | 4.00 m @ 1.84 g/t Au   |
|            | 143.00           | 144.00           | 1.00         | 3.94                |                        |                   |                        |
|            | 144.00           | 145.00           | 1.00         | 0.37                |                        |                   |                        |
|            | 145.00           | 146.00           | 1.00         | 0.02                |                        |                   |                        |
|            | 146.00           | 147.00           | 1.00         | 0.25                |                        |                   |                        |
|            | 152.00           | 153.00           | 1.00         | 2.71                | 1.00 m @ 2.71 g/t Au   | 2.7               | 1.00 m @ 2.71 g/t Au   |
| DCD D04 C0 | 7.50             | 8.00             | 0.50         | 0.24                | 0.50 m @ 0.24 g/t Au   | 0.1               |                        |
| DSDD0168   | 13.50            | 14.00            | 0.50         | 0.10                | 1 00 @ 0 20 /- 4       | 0.3               |                        |
|            | 180.00<br>149.00 | 181.00<br>150.00 | 1.00         | 0.30<br><b>2.44</b> | 1.00 m @ 0.30 g/t Au   | 0.3               | 1.00 m @ 2.44 g/t Au   |
|            | 150.00           | 151.00           | 1.00         | 0.26                |                        |                   | 1.00 III @ 2.44 g/t Au |
|            | 151.00           | 152.00           | 1.00         | 0.10                |                        |                   |                        |
|            | 152.00           | 153.00           | 1.00         | 0.03                | 6.00 m @ 0.53 g/t Au   | 3.2               |                        |
|            | 153.00           | 154.00           | 1.00         | 0.01                |                        |                   |                        |
|            | 154.00           | 155.00           | 1.00         | 0.36                |                        |                   |                        |
|            | 155.00           | 156.00           | 1.00         | 0.11                |                        |                   |                        |
|            | 156.00           | 157.00           | 1.00         | 0.10                |                        |                   |                        |
| DSDD0169   | 169.53           | 170.50           | 0.97         | 0.13                |                        |                   |                        |
|            | 171.10           | 172.00           | 0.90         | 0.16                |                        |                   |                        |
|            | 172.00           | 173.00           | 1.00         | 0.11                |                        |                   |                        |
|            | 176.00           | 177.00           | 1.00         | 0.17                |                        |                   |                        |
|            | 192.00           | 193.00           | 1.00         | 0.26                | 1.00 m @ 0.26 g/t Au   | 0.3               |                        |
|            | 202.00           | 203.00           | 1.00         | 0.29                | 1.00 m @ 0.29 g/t Au   | 0.3               |                        |
|            | 206.00           | 207.00           | 1.00         | 0.11                | 1.00 0.00 /- 4         | 0.3               |                        |
|            | 208.00           | 209.00           | 1.00         | 0.30                | 1.00 m @ 0.30 g/t Au   | 0.3               |                        |
|            | 209.00<br>82.00  | 209.56<br>83.00  | 0.56<br>1.00 | 0.11<br>0.44        | 1.00 m @ 0.44 g/t Au   | 0.4               |                        |
|            | 149.00           | 150.00           | 1.00         | 0.44                | 1.00 III @ 0.44 g/t Au | 0.4               |                        |
|            | 150.00           | 151.00           | 1.00         | 0.20                | 2.00 m @ 0.23 g/t Au   | 0.5               |                        |
|            | 155.28           | 156.00           | 0.72         | 0.27                |                        | <del> </del>      |                        |
|            | 156.00           | 157.00           | 1.00         | 1.68                |                        | <del> </del>      | 1.00 m @ 1.68 g/t Au   |
| DSDD0170   | 157.00           | 158.00           | 1.00         | 0.50                | 4.41 m @ 0.74 g/t Au   | 3.3               | @ b/ c/du              |
|            | 158.00           | 159.00           | 1.00         | 0.15                | C *** · 0/ ** · ·      |                   |                        |
|            | 159.00           | 159.69           | 0.69         | 1.01                |                        |                   | 0.69 m @ 1.01 g/t Au   |
|            | 192.00           | 193.00           | 1.00         | 1.52                | 6.00 m @ 0.71 ~/+ 4    | 4.3               | 1.00 m @ 1.52 g/t Au   |
|            | 193.00           | 194.00           | 1.00         | 0.14                | 6.00 m @ 0.71 g/t Au   | 4.3               |                        |



| Hole ID   | From   | То     | Interval | Au<br>(ppm)         | Sig Int > 0.2 g/t Au   | m*g/t Au<br>(gpm)                                | Sig Int >1 g/t Au    |
|-----------|--------|--------|----------|---------------------|------------------------|--|----------------------|
|           | 194.00 | 195.00 | 1.00     | 0.02                |                        | (8)/   |                      |
|           | 195.00 | 196.00 | 1.00     | 0.39                |                        |  |                      |
|           | 196.00 | 197.00 | 1.00     | 1.36                |                        |  | 1.00 m @ 1.36 g/t Au |
|           | 197.00 | 198.00 | 1.00     | 0.83                |                        |  |                      |
|           | 198.00 | 199.00 | 1.00     | 0.11                |                        |  |                      |
|           | 209.80 | 211.00 | 1.20     | 0.12                |                        |  |                      |
|           | 211.00 | 212.00 | 1.00     | 0.32                |                        |  |                      |
|           | 212.00 | 212.60 | 0.60     | 2.69                |                        |  | 0.60 m @ 2.69 g/t Au |
|           | 212.60 | 214.00 | 1.40     | 0.26                |                        |  |                      |
|           | 214.00 | 215.00 | 1.00     | 0.94                |                        |  |                      |
|           | 215.00 | 216.00 | 1.00     | 0.88                |                        |  |                      |
|           | 216.00 | 217.00 | 1.00     | 1.41                | 11.00 m @ 0.57 g/t Au  | 6.2  | 1.00 m @ 1.41 g/t Au |
|           | 217.00 | 217.63 | 0.63     | 0.36                | 2 3 3,7                |  |                      |
|           | 217.63 | 219.00 | 1.37     | 0.01                |                        |  |                      |
|           | 219.00 | 220.00 | 1.00     | 0.02                |                        |  |                      |
|           | 220.00 | 220.54 | 0.54     | 0.01                |                        |  |                      |
|           | 220.54 | 222.00 | 1.46     | 0.31                |                        |  |                      |
|           | 222.00 | 223.00 | 1.00     | 0.13                |                        |  |                      |
|           | 223.00 | 224.00 | 1.00     | 0.12                |                        |  |                      |
|           | 224.00 | 225.50 | 1.50     | 0.15                |                        |  |                      |
|           | 228.08 | 229.00 | 0.92     | 0.11                |                        |  |                      |
|           | 229.00 | 230.00 | 1.00     | 0.17                |                        |  |                      |
|           | 230.00 | 231.00 | 1.00     | 0.30                |                        |  |                      |
|           | 231.00 | 232.00 | 1.00     | 0.27                |                        |  |                      |
|           | 232.00 | 233.00 | 1.00     | 0.27                |                        |  |                      |
|           | 233.00 | 234.00 | 1.00     | 0.07                |                        |  |                      |
|           | 234.00 | 235.00 | 1.00     | 0.14                | 8.00 m @ 0.23 g/t Au   | 1.8  |                      |
|           | 235.00 | 236.00 | 1.00     | 0.23                |                        |  |                      |
|           | 236.00 | 237.00 | 1.00     | 0.27                |                        |  |                      |
|           | 237.00 | 238.00 | 1.00     | 0.26                |                        |  |                      |
|           | 240.00 | 241.00 | 1.00     | 0.14                |                        |  |                      |
|           | 242.00 | 242.63 | 0.63     | 0.19                |                        |  |                      |
|           | 97.00  | 98.00  | 1.00     | 0.20                |                        |  |                      |
|           | 98.00  | 99.00  | 1.00     | 0.13                |                        |  |                      |
|           | 99.00  | 99.89  | 0.89     | 0.16                |                        |  |                      |
|           | 99.89  | 101.00 | 1.11     | 0.14                |                        |  |                      |
|           | 101.00 | 102.00 | 1.00     | 0.20                | 8.00 m @ 0.21 g/t Au   | 1.6  |                      |
|           | 101.00 | 102.00 | 1.00     | 0.20                |                        |  |                      |
|           | 103.00 | 104.00 | 1.00     | 0.06                |                        |  |                      |
|           | 103.00 | 105.00 | 1.00     | 0.50                |                        |  |                      |
|           | 105.00 | 106.00 | 1.00     | 0.10                |                        | <del>                                     </del> |                      |
|           | 112.00 | 113.00 | 1.00     | 0.10                |                        |  |                      |
|           | 114.00 | 115.50 | 1.50     | 0.16                |                        |  |                      |
| DSDD0171  | 115.50 | 116.19 | 0.69     | 0.16                | 0.69 m @ 0.37 g/t Au   | 0.3  |                      |
|           | 132.66 | 134.00 | 1.34     | 8.30                | 0.05 iii @ 0.37 g/t Au | 0.5  |                      |
|           | 134.00 | 134.00 | 1.00     | 1.68                |                        |  |                      |
|           | 134.00 | 136.00 | 1.00     | 1.18                |                        |  | 5.54 m @ 2.88 g/t Au |
|           | 136.00 | 137.00 | 1.00     |                     |                        |  | 2.00 g/ t Au با جور  |
|           |        |        |          | 0.15                | 8.34 m @ 1.95 g/t Au   | 16.3   |                      |
|           | 137.00 | 138.20 | 1.20     | <b>1.51</b><br>0.06 |                        |  |                      |
|           | 138.20 | 139.00 | 0.80     |                     |                        |  |                      |
|           | 139.00 | 140.00 | 1.00     | 0.03                |                        |  |                      |
|           | 140.00 | 141.00 | 1.00     | 0.25                | 1.00 m @ 0.40 ~/+ 4    | 0.5  |                      |
|           | 147.00 | 148.00 | 1.00     | 0.48                | 1.00 m @ 0.48 g/t Au   | 0.5  |                      |
|           | 202.00 | 203.00 | 1.00     | 0.13                |                        |  |                      |
| DSDD0173A | 0.00   | 1.00   | 1.00     | 0.13                |                        | 1  |                      |



| Hole ID | From             | То               | Interval     | Au<br>(ppm)         | Sig Int > 0.2 g/t Au   | m*g/t Au<br>(gpm) | Sig Int >1 g/t Au      |
|---------|------------------|------------------|--------------|---------------------|------------------------|-------------------|------------------------|
|         | 8.75             | 9.95             | 1.20         | 0.11                |                        | (86)              |                        |
|         | 34.20            | 35.00            | 0.80         | 0.39                | 0.80 m @ 0.39 g/t Au   | 0.3               |                        |
|         | 39.00            | 40.00            | 1.00         | 0.80                | 1.00 m @ 0.80 g/t Au   | 0.8               |                        |
|         | 60.00            | 60.50            | 0.50         | 0.13                |                        |                   |                        |
|         | 64.00            | 65.00            | 1.00         | 0.13                |                        |                   |                        |
|         | 78.00            | 79.00            | 1.00         | 0.55                | 1.00 m @ 0.55 g/t Au   | 0.5               |                        |
|         | 93.00            | 94.00            | 1.00         | 0.28                | 1.00 m @ 0.28 g/t Au   | 0.3               |                        |
|         | 134.00           | 135.00           | 1.00         | 0.11                |                        |                   |                        |
|         | 159.00           | 160.00           | 1.00         | 0.14                |                        |                   |                        |
|         | 160.00           | 161.00           | 1.00         | 0.12                |                        |                   |                        |
|         | 161.00           | 162.00           | 1.00         | 0.17                |                        |                   |                        |
|         | 162.00           | 163.00           | 1.00         | 0.49                |                        |                   |                        |
|         | 163.00           | 164.00           | 1.00         | 0.57                |                        |                   |                        |
|         | 164.00           | 165.00           | 1.00         | 0.23                | 5.00 m @ 0.45 g/t Au   | 2.3               |                        |
|         | 165.00           | 166.00           | 1.00         | 0.38                |                        |                   |                        |
|         | 166.00           | 167.00           | 1.00         | 0.59                |                        |                   |                        |
|         | 168.00           | 169.00           | 1.00         | 0.12                | 100 055: 5:            |                   |                        |
|         | 178.00           | 179.00           | 1.00         | 0.34                | 1.00 m @ 0.34 g/t Au   | 0.3               |                        |
|         | 183.00           | 184.00           | 1.00         | 0.51                |                        |                   |                        |
|         | 184.00           | 185.00           | 1.00         | 0.35                | 4.00 m @ 0.35 g/t Au   | 1.4               |                        |
|         | 185.00           | 186.00           | 1.00         | 0.29                |                        |                   |                        |
|         | 186.00<br>198.00 | 187.00<br>199.00 | 1.00<br>1.00 | 0.25<br>0.22        | 1.00 m @ 0.22 g/t Au   | 0.2               |                        |
|         | 203.00           | 204.00           | 1.00         | 0.22                | 1.00 III @ 0.22 g/t Au | 0.2               |                        |
|         | 302.00           | 303.00           | 1.00         | 0.11                |                        |                   |                        |
|         | 303.00           | 304.00           | 1.00         | 0.22                | 2.00 m @ 0.39 g/t Au   | 0.8               |                        |
|         | 308.00           | 309.00           | 1.00         | 0.16                |                        |                   |                        |
|         | 309.00           | 310.00           | 1.00         | 0.28                |                        |                   |                        |
|         | 310.00           | 311.00           | 1.00         | 0.23                |                        |                   |                        |
|         | 311.00           | 312.00           | 1.00         | 0.37                |                        |                   |                        |
|         | 312.00           | 313.00           | 1.00         | 0.03                | 6.00 m @ 0.21 g/t Au   | 1.3               |                        |
|         | 313.00           | 314.00           | 1.00         | 0.04                |                        |                   |                        |
|         | 314.00           | 315.00           | 1.00         | 0.30                |                        |                   |                        |
|         | 343.00           | 344.00           | 1.00         | 0.42                | 1.00 m @ 0.42 g/t Au   | 0.4               |                        |
|         | 366.00           | 367.00           | 1.00         | 0.17                |                        |                   |                        |
|         | 370.00           | 371.00           | 1.00         | 0.56                | 2.00 @ 0.42 /- 4       | 0.0               |                        |
|         | 371.00           | 372.00           | 1.00         | 0.31                | 2.00 m @ 0.43 g/t Au   | 0.9               |                        |
|         | 376.00           | 377.00           | 1.00         | 0.11                |                        |                   |                        |
|         | 377.00           | 378.00           | 1.00         | 0.11                |                        |                   |                        |
|         | 378.00           | 379.00           | 1.00         | 0.11                |                        |                   |                        |
|         | 379.00           | 380.00           | 1.00         | 0.19                |                        |                   |                        |
|         | 380.00           | 381.00           | 1.00         | 0.20                |                        |                   |                        |
|         | 381.00           | 382.00           | 1.00         | 1.28                |                        |                   | 1.00 m @ 1.28 g/t Au   |
|         | 382.00           | 383.00           | 1.00         | 0.13                |                        |                   |                        |
|         | 383.00           | 384.00           | 1.00         | 0.95                | 7.00 0.055 /: :        |                   |                        |
|         | 384.00           | 385.00           | 1.00         | 0.27                | 7.00 m @ 0.56 g/t Au   | 3.9               |                        |
|         | 385.00           | 386.00           | 1.00         | 0.47                |                        |                   |                        |
|         | 386.00           | 387.00           | 1.00         | 0.25                |                        |                   |                        |
|         | 387.00<br>393.00 | 388.00           | 1.00         | 0.55<br>0.11        |                        |                   |                        |
|         |                  | 394.00           | 1.00         |                     |                        |                   | 1.00 m @ 1.34 g/t Au   |
|         | 394.00<br>395.00 | 395.00<br>396.00 | 1.00<br>1.00 | <b>1.34</b><br>0.82 |                        |                   | 1.00 III @ 1.34 g/t AU |
|         | 396.00           | 397.00           | 1.00         | 0.82                |                        |                   |                        |
|         | 397.00           | 398.00           | 1.00         | 0.10                | 12.00 m @ 0.53 g/t Au  | 6.3               |                        |
|         | 398.00           | 399.00           | 1.00         | 0.09                |                        |                   |                        |
|         | 399.00           | 400.00           | 1.00         | 0.03                |                        |                   |                        |



| Hole ID  | From             | То               | Interval     | Au<br>(ppm)  | Sig Int > 0.2 g/t Au        | m*g/t Au<br>(gpm) | Sig Int >1 g/t Au      |
|----------|------------------|------------------|--------------|--------------|-----------------------------|-------------------|------------------------|
|          | 400.00           | 401.00           | 1.00         | 0.01         |                             | (8)7              |                        |
|          | 401.00           | 402.00           | 1.00         | 0.20         |                             |                   |                        |
|          | 402.00           | 403.00           | 1.00         | 0.17         |                             |                   |                        |
|          | 403.00           | 404.00           | 1.00         | 1.41         |                             |                   |                        |
|          | 404.00           | 405.00           | 1.00         | 0.21         |                             |                   | 3.00 m @ 1.04 g/t Au   |
|          | 405.00           | 406.00           | 1.00         | 1.49         |                             |                   |                        |
|          | 406.00           | 407.00           | 1.00         | 0.12         |                             |                   |                        |
|          | 411.00           | 412.00           | 1.00         | 0.15         |                             |                   |                        |
|          | 415.00           | 416.00           | 1.00         | 0.21         | 1.00 m @ 0.21 g/t Au        | 0.2               |                        |
|          | 430.00           | 431.00           | 1.00         | 0.11         |                             |                   |                        |
|          | 50.00            | 51.00            | 1.00         | 0.18         | 100 0100 // 1               | 1.0               | 100 0100 // 1          |
|          | 51.00            | 52.00            | 1.00         | 1.03         | 1.00 m @ 1.03 g/t Au        | 1.0               | 1.00 m @ 1.03 g/t Au   |
|          | 56.00            | 57.00            | 1.00         | 0.29         |                             |                   |                        |
|          | 57.00<br>58.00   | 58.00<br>58.70   | 1.00<br>0.70 | 0.04<br>1.08 |                             | -                 | 0.70 m @ 1.08 g/t Au   |
| DSDD0175 | 58.70            | 60.00            | 1.30         | 0.87         |                             |                   | 0.70 III @ 1.08 g/t Au |
| C3DD01/3 | 60.00            | 61.00            | 1.00         | 0.87         | 9.00 m @ 0.32 g/t Au        | 2.9               |                        |
|          | 61.00            | 62.00            | 1.00         | 0.23         | 5.55 @ 5.52 6/ t Au         |                   |                        |
|          | 62.00            | 63.00            | 1.00         | 0.01         |                             |                   |                        |
|          | 63.00            | 64.00            | 1.00         | 0.10         |                             |                   |                        |
|          | 64.00            | 65.00            | 1.00         | 0.34         |                             |                   |                        |
|          | 6.00             | 7.35             | 1.35         | 0.13         |                             |                   |                        |
|          | 27.00            | 28.00            | 1.00         | 0.34         | 2.00 @ 0.22 /+ A            | 0.7               |                        |
|          | 28.00            | 29.00            | 1.00         | 0.32         | 2.00 m @ 0.33 g/t Au        | 0.7               |                        |
|          | 29.00            | 30.00            | 1.00         | 0.17         |                             |                   |                        |
|          | 50.00            | 51.00            | 1.00         | 0.13         |                             |                   |                        |
|          | 69.00            | 70.00            | 1.00         | 0.12         |                             |                   |                        |
|          | 70.00            | 71.00            | 1.00         | 0.35         | 2.00 m @ 0.33 g/t Au        | 0.7               |                        |
| DSDD0176 | 71.00            | 72.00            | 1.00         | 0.32         |                             |                   |                        |
|          | 72.00            | 73.00            | 1.00         | 0.17         |                             |                   |                        |
|          | 76.00<br>77.00   | 77.00<br>77.70   | 1.00<br>0.70 | 0.11<br>1.18 |                             |                   | 0.70 m @ 1.18 g/t Au   |
|          | 77.70            | 79.00            | 1.30         | 0.47         |                             | -                 | 0.70 m @ 1.18 g/t Au   |
|          | 79.00            | 80.00            | 1.00         | 0.47         | 3.60 m @ 0.49 g/t Au        | 1.8               |                        |
|          | 80.00            | 80.60            | 0.60         | 0.17         |                             |                   |                        |
|          | 82.00            | 83.00            | 1.00         | 0.11         |                             |                   |                        |
|          | 104.38           | 105.00           | 0.62         | 0.17         |                             |                   |                        |
|          | 49.00            | 49.80            | 0.80         | 0.15         |                             |                   |                        |
|          | 52.00            | 53.00            | 1.00         | 0.13         |                             |                   |                        |
|          | 72.50            | 73.00            | 0.50         | 0.13         |                             |                   |                        |
|          | 77.00            | 77.56            | 0.56         | 0.18         |                             |                   |                        |
|          | 82.00            | 83.00            | 1.00         | 0.10         |                             |                   |                        |
|          | 83.00            | 84.00            | 1.00         | 0.11         |                             |                   |                        |
|          | 87.00            | 88.00            | 1.00         | 0.12         |                             |                   |                        |
|          | 88.00            | 89.00            | 1.00         | 0.15         |                             |                   |                        |
| 000001   | 89.00            | 90.00            | 1.00         | 0.22         | 202 002 5                   |                   |                        |
| DSDD0177 | 90.00            | 90.73            | 0.73         | 0.18         | 2.92 m @ 0.24 g/t Au        | 0.7               |                        |
|          | 90.73            | 91.92            | 1.19         | 0.30         |                             |                   |                        |
|          | 91.92            | 93.00            | 1.08         | 0.14         |                             |                   |                        |
|          | 103.00           | 104.00<br>106.00 | 1.00<br>1.50 | 0.14         |                             |                   |                        |
|          | 104.50<br>187.00 | 188.50           | 1.50         | 0.12         |                             |                   |                        |
|          | 188.50           | 189.00           | 0.50         | 1.50         |                             | +                 |                        |
|          | 189.00           | 190.00           | 1.00         | 0.50         | 71.72 m @ 0.72 g/t Au       | 51.9              |                        |
|          | 190.00           | 191.00           | 1.00         | 1.46         | · = ··· C · ·· - 6/ · · · · |                   | 6.50 m @ 1.72 g/t Au   |
|          | 191.00           | 192.00           | 1.00         | 0.53         |                             |                   |                        |



| Hole ID | From   | То     | Interval | Au<br>(mmm) | Sig Int > 0.2 g/t Au | m*g/t Au | Sig Int >1 g/t Au       |
|---------|--------|--------|----------|-------------|----------------------|----------|-------------------------|
|         | 1      |        |          | (ppm)       |                      | (gpm)    |                         |
|         | 192.00 | 193.00 | 1.00     | 5.17        |                      |          |                         |
|         | 193.00 | 194.00 | 1.00     | 1.48        |                      |          |                         |
|         | 194.00 | 195.00 | 1.00     | 1.32        |                      |          |                         |
|         | 195.00 | 196.00 | 1.00     | 0.62        |                      |          |                         |
|         | 196.00 | 197.00 | 1.00     | 0.38        |                      |          |                         |
|         | 197.00 | 198.00 | 1.00     | 0.67        |                      |          |                         |
|         | 198.00 | 199.00 | 1.00     | 0.44        |                      |          |                         |
|         | 199.00 | 200.00 | 1.00     | 0.08        |                      |          |                         |
|         | 200.00 | 201.00 | 1.00     | 0.28        |                      |          |                         |
|         | 201.00 | 202.00 | 1.00     | 0.35        |                      |          |                         |
|         | 202.00 | 203.00 | 1.00     | 1.01        |                      |          | 1.00 m @ 1.01 g/t Au    |
|         | 203.00 | 204.00 | 1.00     | 0.80        |                      |          |                         |
|         | 204.00 | 205.00 | 1.00     | 0.46        |                      |          |                         |
|         | 205.00 | 206.00 | 1.00     | 0.70        |                      |          |                         |
|         | 206.00 | 207.00 | 1.00     | 2.04        |                      |          | 2.00 m @ 1.81 g/t Au    |
|         | 207.00 | 208.00 | 1.00     | 1.57        |                      |          | - C                     |
|         | 208.00 | 209.00 | 1.00     | 0.49        |                      |          |                         |
|         | 209.00 | 210.00 | 1.00     | 0.72        |                      |          |                         |
|         | 210.00 | 211.00 | 1.00     | 0.81        |                      |          |                         |
|         | 211.00 | 212.00 | 1.00     | 0.17        |                      |          |                         |
|         | 212.00 | 213.00 | 1.00     | 0.31        |                      |          |                         |
|         | 213.00 | 214.00 | 1.00     | 0.30        |                      |          |                         |
|         | 214.00 | 215.00 | 1.00     | 0.16        |                      |          |                         |
|         | 215.00 | 216.00 | 1.00     | 0.05        |                      |          |                         |
|         | 216.00 | 217.00 | 1.00     | 0.44        |                      |          |                         |
|         | 217.00 | 218.00 | 1.00     | 0.40        |                      |          |                         |
|         | 218.00 | 219.00 | 1.00     | 0.07        |                      |          |                         |
|         | 219.00 | 220.00 | 1.00     | 0.91        |                      |          |                         |
|         | 220.00 | 221.00 | 1.00     | 0.10        |                      |          |                         |
|         | 221.00 | 222.00 | 1.00     | 0.90        |                      |          |                         |
|         | 222.00 | 223.00 | 1.00     | 1.05        |                      |          | 2.00 m @ 1.08 g/t Au    |
|         | 223.00 | 224.00 | 1.00     | 1.11        |                      |          | 2.00 111 @ 2.00 g/ t/tu |
|         | 224.00 | 225.00 | 1.00     | 0.87        |                      |          |                         |
|         | 225.00 | 226.00 | 1.00     | 0.62        |                      |          |                         |
|         | 226.00 | 227.00 | 1.00     | 0.49        |                      |          |                         |
|         | 227.00 | 228.00 | 1.00     | 1.50        |                      |          | 1.00 m @ 1.50 g/t Au    |
|         | 228.00 | 229.00 | 1.00     | 0.69        |                      |          |                         |
|         | 229.00 | 230.00 | 1.00     | 0.45        |                      |          |                         |
|         | 230.00 | 231.00 | 1.00     | 0.25        |                      |          |                         |
|         | 231.00 | 232.00 | 1.00     | 0.85        |                      |          |                         |
|         | 232.00 | 233.00 | 1.00     | 0.08        |                      |          |                         |
|         | 233.00 | 234.00 | 1.00     | 0.52        |                      |          |                         |
|         | 234.00 | 235.00 | 1.00     | 0.27        |                      |          |                         |
|         | 235.00 | 236.00 | 1.00     | 0.01        |                      |          |                         |
|         | 236.00 | 237.00 | 1.00     | 0.10        |                      |          |                         |
|         | 237.00 | 238.00 | 1.00     | 0.38        |                      |          |                         |
|         | 238.00 | 239.00 | 1.00     | 0.42        |                      |          |                         |
|         | 239.00 | 240.00 | 1.00     | 0.49        |                      |          |                         |
|         | 240.00 | 241.00 | 1.00     | 1.66        |                      |          |                         |
|         | 241.00 | 242.00 | 1.00     | 0.72        |                      |          | 3.00 m @ 1.13 g/t Au    |
|         | 242.00 | 243.00 | 1.00     | 1.01        |                      |          |                         |
|         | 243.00 | 244.00 | 1.00     | 0.52        |                      |          |                         |
|         | 244.00 | 245.00 | 1.00     | 1.07        |                      |          | 1.00 m @ 1.07 g/t Au    |
|         | 245.00 | 246.00 | 1.00     | 0.73        |                      |          |                         |
|         | 246.00 | 247.00 | 1.00     | 0.25        |                      |          |                         |
|         | 247.00 | 248.00 | 1.00     | 0.35        |                      |          |                         |



| Hole ID  | From   | То     | Interval | Au<br>(ppm) | Sig Int > 0.2 g/t Au  | m*g/t Au<br>(gpm) | Sig Int >1 g/t Au    |
|----------|--------|--------|----------|-------------|-----------------------|-------------------|----------------------|
|          | 248.00 | 249.00 | 1.00     | 0.15        |                       | (86)              |                      |
|          | 249.00 | 250.00 | 1.00     | 0.03        |                       |                   |                      |
|          | 250.00 | 251.00 | 1.00     | 0.27        |                       |                   |                      |
|          | 251.00 | 252.00 | 1.00     | 0.58        |                       |                   |                      |
|          | 252.00 | 253.00 | 1.00     | 0.55        |                       |                   |                      |
|          | 253.00 | 254.00 | 1.00     | 0.57        |                       |                   |                      |
|          | 254.00 | 255.00 | 1.00     | 0.66        |                       |                   |                      |
|          | 255.00 | 256.00 | 1.00     | 0.08        |                       |                   |                      |
|          | 256.00 | 257.00 | 1.00     | 0.05        |                       |                   |                      |
|          | 257.00 | 258.00 | 1.00     | 0.48        |                       |                   |                      |
|          | 258.00 | 258.72 | 0.72     | 7.25        |                       |                   | 0.72 m @ 7.25 g/t Au |
|          | 258.72 | 259.50 | 0.78     | 0.12        |                       |                   |                      |
|          | 259.50 | 260.00 | 0.50     | 0.13        |                       |                   |                      |
|          | 271.00 | 272.00 | 1.00     | 0.13        |                       |                   |                      |
|          | 274.00 | 274.63 | 0.63     | 0.14        |                       |                   |                      |
|          | 276.00 | 277.00 | 1.00     | 0.13        |                       |                   |                      |
|          | 322.00 | 323.05 | 1.05     | 0.13        |                       |                   |                      |
|          | 323.05 | 324.00 | 0.95     | 0.22        | 0.95 m @ 0.21 g/t Au  | 0.2               |                      |
|          | 324.00 | 325.00 | 1.00     | 0.11        | <u> </u>              |                   |                      |
|          | 3.00   | 4.00   | 1.00     | 0.12        |                       |                   |                      |
|          | 65.00  | 65.59  | 0.59     | 0.12        |                       |                   |                      |
|          | 85.00  | 86.00  | 1.00     | 0.12        |                       |                   |                      |
|          | 157.00 | 158.00 | 1.00     | 0.28        | 1.00 m @ 0.28 g/t Au  | 0.3               |                      |
|          | 344.00 | 345.00 | 1.00     | 0.29        |                       |                   |                      |
|          | 345.00 | 346.00 | 1.00     | 0.24        | 2.00 m @ 0.27 g/t Au  | 0.5               |                      |
|          | 368.00 | 369.00 | 1.00     | 0.22        | 1.00 m @ 0.22 g/t Au  | 0.2               |                      |
|          | 375.50 | 376.00 | 0.50     | 0.23        |                       |                   |                      |
|          | 376.00 | 377.00 | 1.00     | 0.93        | 1.50 m @ 0.70 g/t Au  | 1.0               |                      |
|          | 384.00 | 385.00 | 1.00     | 0.41        |                       |                   |                      |
|          | 385.00 | 386.00 | 1.00     | 1.32        | 2.00 m @ 0.87 g/t Au  | 1.7               | 1.00 m @ 1.32 g/t Au |
|          | 391.00 | 392.00 | 1.00     | 0.11        |                       |                   |                      |
|          | 454.00 | 455.00 | 1.00     | 0.15        |                       |                   |                      |
|          | 526.00 | 527.00 | 1.00     | 0.27        | 2.00                  | 0.6               |                      |
|          | 527.00 | 528.00 | 1.00     | 0.30        | 2.00 m @ 0.28 g/t Au  | 0.6               |                      |
| DSDD0178 | 528.00 | 529.00 | 1.00     | 0.12        |                       |                   |                      |
|          | 529.00 | 530.00 | 1.00     | 0.18        |                       |                   |                      |
|          | 533.00 | 534.00 | 1.00     | 0.24        | 1.00 m @ 0.24 g/t Au  | 0.2               |                      |
|          | 540.00 | 541.00 | 1.00     | 0.15        |                       |                   |                      |
|          | 541.00 | 542.00 | 1.00     | 0.19        |                       |                   |                      |
|          | 542.00 | 543.00 | 1.00     | 0.36        | 1.00 m @ 0.36 g/t Au  | 0.4               |                      |
|          | 543.00 | 544.00 | 1.00     | 0.13        |                       |                   |                      |
|          | 544.00 | 545.00 | 1.00     | 0.14        |                       |                   |                      |
|          | 546.00 | 547.00 | 1.00     | 0.25        | 1.00 m @ 0.25 g/t Au  | 0.3               |                      |
|          | 564.60 | 566.00 | 1.40     | 0.31        | 1.40 m @ 0.31 g/t Au  | 0.4               |                      |
|          | 576.00 | 577.00 | 1.00     | 0.17        |                       |                   |                      |
|          | 583.00 | 584.00 | 1.00     | 1.23        | 2.00 m @ 0.71 ~/+ A   | 1.4               | 1.00 m @ 1.23 g/t Au |
|          | 584.00 | 585.00 | 1.00     | 0.20        | 2.00 m @ 0.71 g/t Au  | 1.4               |                      |
|          | 585.00 | 586.00 | 1.00     | 0.17        |                       |                   |                      |
|          | 589.00 | 590.00 | 1.00     | 0.13        |                       |                   |                      |
| DSDD0179 |        |        |          |             | NSI                   |                   |                      |
| DSDD0180 | 196.00 | 196.75 | 0.75     | 0.14        | NSI                   |                   |                      |
| DSDD0181 |        |        |          |             | NSI                   |                   |                      |
|          | 73.00  | 74.00  | 1.00     | 0.12        |                       |                   |                      |
| DCDD0403 | 79.00  | 80.00  | 1.00     | 0.50        |                       |                   |                      |
| DSDD0182 | 80.00  | 81.00  | 1.00     | 0.11        | 12.00 m @ 0.94 g/t Au | 11.3              |                      |
|          | 81.00  | 82.00  | 1.00     | 0.71        | =                     |                   |                      |



| Hole ID | From             | То               | Interval     | Au<br>(ppm)  | Sig Int > 0.2 g/t Au     | m*g/t Au<br>(gpm) | Sig Int >1 g/t Au    |
|---------|------------------|------------------|--------------|--------------|--------------------------|-------------------|----------------------|
|         | 82.00            | 83.00            | 1.00         | 2.04         |                          | 101 /             | 1.00 m @ 2.04 g/t Au |
|         | 83.00            | 84.00            | 1.00         | 0.61         |                          |                   |                      |
|         | 84.00            | 85.00            | 1.00         | 0.09         |                          |                   |                      |
|         | 85.00            | 86.00            | 1.00         | 0.03         |                          |                   |                      |
|         | 86.00            | 87.00            | 1.00         | 0.05         |                          |                   |                      |
|         | 87.00            | 88.00            | 1.00         | 0.48         |                          |                   |                      |
|         | 88.00            | 89.00            | 1.00         | 0.64         |                          |                   |                      |
|         | 89.00            | 90.00            | 1.00         | 4.59         |                          |                   | 2.22                 |
|         | 90.00            | 91.00            | 1.00         | 1.44         |                          |                   | 2.00 m @ 3.01 g/t Au |
|         | 95.00            | 96.00            | 1.00         | 0.22         |                          |                   |                      |
|         | 96.00            | 97.00            | 1.00         | 0.01         | 3.00 m @ 1.78 g/t Au     | 5.3               |                      |
|         | 97.00            | 98.00            | 1.00         | 5.11         |                          |                   | 1.00 m @ 5.11 g/t Au |
|         | 106.00           | 107.00           | 1.00         | 0.15         |                          |                   |                      |
|         | 107.00           | 108.00           | 1.00         | 1.72         |                          |                   | 1.00 m @ 1.72 g/t Au |
|         | 108.00           | 109.00           | 1.00         | 0.15         |                          |                   |                      |
|         | 109.00           | 110.00           | 1.00         | 0.17         |                          |                   |                      |
|         | 110.00           | 111.00           | 1.00         | 0.97         |                          |                   |                      |
|         | 111.00           | 112.00           | 1.00         | 0.56         |                          |                   |                      |
|         | 112.00           | 113.00           | 1.00         | 0.93         |                          |                   |                      |
|         | 113.00           | 114.00           | 1.00         | 0.66         |                          |                   |                      |
|         | 114.00           | 115.00           | 1.00         | 1.04         |                          |                   | 1.00 m @ 1.04 g/t Au |
|         | 115.00           | 116.00           | 1.00         | 0.28         |                          |                   |                      |
|         | 116.00           | 117.00           | 1.00         | 0.53         |                          |                   |                      |
|         | 117.00           | 118.00           | 1.00         | 0.44         |                          |                   |                      |
|         | 118.00           | 119.00           | 1.00         | 0.35         |                          |                   |                      |
|         | 119.00           | 120.00           | 1.00         | 0.01         |                          |                   |                      |
|         | 120.00           | 121.00           | 1.00         | 0.27         |                          |                   |                      |
|         | 121.00           | 122.00           | 1.00         | 0.12         |                          |                   |                      |
|         | 122.00           | 123.00           | 1.00         | 1.11         | 32.00 m @ 0.76 g/t Au    | 24.3              |                      |
|         | 123.00           | 124.00           | 1.00         | 8.99         | 0_100 m g 0 m 0 g, 0 m u |                   | 3.00 m @ 3.73 g/t Au |
|         | 124.00           | 125.00           | 1.00         | 1.09         |                          |                   |                      |
|         | 125.00           | 126.00           | 1.00         | 0.37         |                          |                   |                      |
|         | 126.00           | 127.00           | 1.00         | 0.02         |                          |                   |                      |
|         | 127.00           | 128.00           | 1.00         | 0.80         |                          |                   |                      |
|         | 128.00           | 129.00           | 1.00         | 0.36         |                          |                   |                      |
|         | 129.00           | 130.00           | 1.00         | 0.13         |                          |                   |                      |
|         | 130.00           | 131.00           | 1.00         | 0.14         |                          |                   | 400 0100             |
|         | 131.00           | 132.00           | 1.00         | 1.34         |                          |                   | 1.00 m @ 1.34 g/t Au |
|         | 132.00           | 133.00           | 1.00         | 0.37         |                          |                   |                      |
|         | 133.00           | 134.00           | 1.00         | 0.28         |                          |                   |                      |
|         | 134.00           | 135.00           | 1.00         | 0.37         |                          |                   |                      |
|         | 135.00           | 136.35           | 1.35         | 0.13         |                          |                   |                      |
|         | 136.35           | 137.00           | 0.65         | 0.13         |                          |                   |                      |
|         | 137.00           | 138.00           | 1.00         | 0.10         |                          |                   |                      |
|         | 138.00           | 139.00           | 1.00         | 0.42         |                          |                   |                      |
|         | 140.00<br>141.00 | 141.00<br>142.00 | 1.00<br>1.00 | 0.13         |                          |                   |                      |
|         | 141.00           | 144.00           | 1.00         | 0.12         |                          |                   |                      |
|         |                  |                  |              |              |                          |                   |                      |
|         | 144.00<br>145.00 | 145.00<br>146.00 | 1.00         | 0.27         |                          |                   |                      |
|         |                  |                  |              |              |                          | 19.7              |                      |
|         | 146.00           | 147.00           | 1.00         | 0.10         | 24 00 m @ 0 79 ~/+ 4     |                   |                      |
|         | 147.00           | 148.06           | 1.06         | 0.27         | 24.00 m @ 0.78 g/t Au    | 18.7              |                      |
|         | 148.06           | 149.00           | 0.94         | 0.65         |                          |                   |                      |
|         | 149.00           | 150.00           | 1.00         | 0.27         |                          |                   |                      |
|         | 150.00<br>151.00 | 151.00<br>152.00 | 1.00<br>1.00 | 1.36<br>4.26 |                          |                   | 4.00 m @ 3.02 g/t Au |



| Hole ID  | From   | То     | Interval | Au<br>(ppm) | Sig Int > 0.2 g/t Au    | m*g/t Au<br>(gpm) | Sig Int >1 g/t Au       |
|----------|--------|--------|----------|-------------|-------------------------|-------------------|-------------------------|
|          | 152.00 | 152.00 | 1.00     |             |                         | (86111)           |                         |
|          | 152.00 | 153.00 | 1.00     | 3.82        |                         |                   |                         |
|          | 153.00 | 154.00 | 1.00     | 2.65        |                         |                   |                         |
|          | 154.00 | 155.00 | 1.00     | 0.41        |                         |                   |                         |
|          | 155.00 | 156.00 | 1.00     | 0.03        |                         |                   |                         |
|          | 156.00 | 157.00 | 1.00     | 0.06        |                         |                   |                         |
|          | 157.00 | 158.00 | 1.00     | 0.50        |                         |                   |                         |
|          | 158.00 | 159.00 | 1.00     | 0.17        |                         |                   |                         |
|          | 159.00 | 160.00 | 1.00     | 0.15        |                         |                   |                         |
|          | 160.00 | 161.00 | 1.00     | 0.89        |                         |                   |                         |
|          | 161.00 | 162.00 | 1.00     | 0.12        |                         |                   |                         |
|          | 162.00 | 163.00 | 1.00     | 0.99        |                         |                   |                         |
|          | 163.00 | 164.00 | 1.00     | 0.25        |                         |                   |                         |
|          | 164.00 | 165.00 | 1.00     | 0.16        |                         |                   |                         |
|          | 165.00 | 166.00 | 1.00     | 0.22        |                         |                   |                         |
|          | 166.00 | 167.00 | 1.00     | 0.34        |                         |                   |                         |
|          |        |        |          |             |                         |                   |                         |
|          | 168.50 | 169.00 | 0.50     | 0.19        |                         |                   |                         |
|          | 175.00 | 176.00 | 1.00     | 0.13        |                         |                   |                         |
|          | 176.00 | 177.00 | 1.00     | 0.42        |                         |                   |                         |
|          | 177.00 | 178.00 | 1.00     | 4.92        | 3.00 m @ 1.86 g/t Au    | 5.6               | 1.00 m @ 4.92 g/t Au    |
|          | 178.00 | 179.00 | 1.00     | 0.24        |                         |                   |                         |
|          | 205.00 | 205.89 | 0.89     | 0.10        |                         |                   |                         |
|          | 223.00 | 223.78 | 0.78     | 0.12        |                         |                   |                         |
|          | 234.00 | 235.00 | 1.00     | 0.20        |                         |                   |                         |
|          | 267.00 | 268.00 | 1.00     | 1.26        | 1.00 m @ 1.26 g/t Au    | 1.3               | 1.00 m @ 1.26 g/t Au    |
|          | 270.00 | 271.39 | 1.39     | 0.10        |                         |                   |                         |
|          | 284.00 | 285.25 | 1.25     | 0.43        |                         |                   |                         |
|          | 285.25 | 286.00 | 0.75     | 3.78        | 3.00 m @ 1.82 g/t Au    | 5.5               |                         |
|          | 286.00 | 287.00 | 1.00     | 2.09        | - <b>u</b> .            |                   | 1.75 m @ 2.81 g/t Au    |
|          | 287.00 | 288.22 | 1.22     | 0.13        |                         |                   |                         |
|          | 292.50 | 293.00 | 0.50     | 0.96        | 0.50 m @ 0.96 g/t Au    | 0.5               |                         |
|          | 309.56 | 310.50 | 0.94     | 1.29        | 0.94 m @ 1.29 g/t Au    | 1.2               | 0.94 m @ 1.29 g/t Au    |
|          | 310.50 | 311.05 | 0.55     | 0.18        | 0.54 III @ 1.25 g/ t Au | 1.2               | 0.54 III @ 1.25 g/ t Au |
|          |        |        |          |             |                         |                   |                         |
|          | 324.67 | 325.50 | 0.83     | 0.31        |                         |                   |                         |
|          | 325.50 | 326.00 | 0.50     | 0.07        |                         |                   |                         |
|          | 326.00 | 327.00 | 1.00     | 0.94        |                         |                   |                         |
|          | 327.00 | 327.52 | 0.52     | 0.01        |                         |                   |                         |
|          | 327.52 | 328.50 | 0.98     | 0.01        | 6.97 m @ 0.24 g/t Au    | 1.7               |                         |
|          | 328.50 | 329.00 | 0.50     | 0.02        |                         |                   |                         |
|          | 329.00 | 330.00 | 1.00     | 0.01        |                         |                   |                         |
|          | 330.00 | 331.00 | 1.00     | 0.30        |                         |                   |                         |
|          | 331.00 | 331.64 | 0.64     | 0.23        |                         |                   |                         |
|          | 80.00  | 81.00  | 1.00     | 0.95        | 1.00 m @ 0.95 g/t Au    | 0.9               |                         |
|          | 85.00  | 86.00  | 1.00     | 0.55        | 1.00 m @ 0.55 g/t Au    | 0.5               |                         |
|          | 93.00  | 94.00  | 1.00     | 0.58        | 1.00 m @ 0.58 g/t Au    | 0.6               |                         |
|          | 96.00  | 97.00  | 1.00     | 0.12        | 2.2.2.3                 |                   |                         |
| DSDD0183 | 169.06 | 170.00 | 0.94     | 0.68        | 0.94 m @ 0.68 g/t Au    | 0.6               |                         |
|          | 170.00 | 170.00 | 1.00     | 0.08        | 0.94 III @ 0.00 g/t Au  | 0.0               |                         |
|          |        |        |          |             |                         |                   |                         |
|          | 175.00 | 175.57 | 0.57     | 0.12        |                         |                   |                         |
|          | 194.50 | 195.00 | 0.50     | 0.13        |                         |                   |                         |
|          | 0.00   | 1.05   | 1.05     | 0.13        |                         | _                 |                         |
|          | 2.56   | 4.02   | 1.46     | 2.27        | 1.46 m @ 2.27 g/t Au    | 3.3               | 1.46 m @ 2.27 g/t Au    |
|          | 5.48   | 6.00   | 0.52     | 0.22        |                         |                   |                         |
| DSDD0184 | 6.00   | 7.00   | 1.00     | 0.21        |                         |                   |                         |
|          | 7.00   | 8.00   | 1.00     | 0.31        | 33.52 m @ 0.81 g/t Au   | 27.3              |                         |
|          | 8.00   | 9.00   | 1.00     | 0.28        |                         |                   |                         |
|          | 9.00   | 10.00  | 1.00     | 1.04        |                         | 1                 | 6.00 m @ 1.33 g/t Au    |



| Hole ID | From             | То              | Interval     | Au<br>(ppm)  | Sig Int > 0.2 g/t Au  | m*g/t Au<br>(gpm)                                | Sig Int >1 g/t Au      |
|---------|------------------|-----------------|--------------|--------------|-----------------------|--|------------------------|
|         | 10.00            | 11.00           | 1.00         | 0.70         |                       | 101- 7   |                        |
|         | 11.00            | 12.00           | 1.00         | 0.86         |                       |  |                        |
|         | 12.00            | 13.00           | 1.00         | 1.70         |                       |  |                        |
|         | 13.00            | 14.00           | 1.00         | 2.39         |                       |  |                        |
|         | 14.00            | 15.00           | 1.00         | 1.30         |                       |  |                        |
|         | 15.00            | 16.00           | 1.00         | 0.49         |                       |  |                        |
|         | 16.00            | 17.00           | 1.00         | 0.77         |                       |  |                        |
|         | 17.00            | 18.00           | 1.00         | 0.42         |                       |  |                        |
|         | 18.00            | 19.00           | 1.00         | 0.64         |                       |  |                        |
|         | 19.00            | 20.00           | 1.00         | 0.29         |                       |  |                        |
|         | 20.00            | 21.00           | 1.00         | 0.21         |                       |  |                        |
|         | 21.00            | 22.00           | 1.00         | 0.77         |                       |  |                        |
|         | 22.00            | 23.00           | 1.00         | 1.12         |                       |  | 1.00 m @ 1.12 g/t Au   |
|         | 23.00            | 24.00           | 1.00         | 0.71         |                       |  |                        |
|         | 24.00            | 25.00           | 1.00         | 0.07         |                       |  |                        |
|         | 25.00<br>26.00   | 26.00<br>27.00  | 1.00<br>1.00 | 0.01         |                       |  |                        |
|         | 27.00            | 28.00           | 1.00         | 1.23         |                       | <del> </del>                                     |                        |
|         | 28.00            | 29.00           | 1.00         | 1.86         |                       |  |                        |
|         | 29.00            | 30.00           | 1.00         | 1.65         |                       |  | 5.00 m @ 2.18 g/t Au   |
|         | 30.00            | 31.00           | 1.00         | 3.06         |                       |  | 5.00 m @ 2.120 g/ t Au |
|         | 31.00            | 32.00           | 1.00         | 3.12         |                       |  |                        |
|         | 32.00            | 33.00           | 1.00         | 0.24         |                       |  |                        |
|         | 33.00            | 34.00           | 1.00         | 0.16         |                       |  |                        |
|         | 34.00            | 35.00           | 1.00         | 0.27         |                       |  |                        |
|         | 35.00            | 36.00           | 1.00         | 0.44         |                       |  |                        |
|         | 36.00            | 37.00           | 1.00         | 0.05         |                       |  |                        |
|         | 37.00            | 38.00           | 1.00         | 0.12         |                       |  |                        |
|         | 38.00            | 39.00           | 1.00         | 0.57         |                       |  |                        |
|         | 41.01            | 42.00           | 0.99         | 1.29         | 0.99 m @ 1.29 g/t Au  | 1.3  | 0.99 m @ 1.29 g/t Au   |
|         | 47.00            | 48.00           | 1.00         | 0.14         |                       |  |                        |
|         | 48.00            | 49.00           | 1.00         | 0.48         |                       |  |                        |
|         | 49.00            | 50.00           | 1.00         | 0.45         |                       |  |                        |
|         | 50.00            | 51.00           | 1.00         | 0.14         | 5.00 m @ 0.43 g/t Au  | 2.2  |                        |
|         | 51.00            | 52.00           | 1.00         | 0.17         |                       |  |                        |
|         | 52.00            | 53.00<br>130.00 | 1.00         | 0.94         |                       |  |                        |
|         | 129.40<br>151.20 | 152.00          | 0.60<br>0.80 | 0.15<br>0.15 |                       |  |                        |
|         | 168.18           | 169.67          | 1.49         | 0.13         |                       |  |                        |
|         | 195.00           | 196.48          | 1.49         | 0.11         | 1.48 m @ 0.32 g/t Au  | 0.5  |                        |
|         | 214.00           | 215.00          | 1.00         | 0.29         |                       |  |                        |
|         | 215.00           | 216.00          | 1.00         | 0.36         | 2.00 m @ 0.33 g/t Au  | 0.7  |                        |
|         | 216.00           | 217.00          | 1.00         | 0.12         |                       |  |                        |
|         | 218.00           | 219.00          | 1.00         | 0.14         |                       |  |                        |
|         | 221.00           | 222.00          | 1.00         | 0.49         |                       |  |                        |
|         | 222.00           | 223.00          | 1.00         | 0.02         | 3.00 m @ 0.25 g/t Au  | 0.7  |                        |
|         | 223.00           | 224.00          | 1.00         | 0.24         |                       | <u> </u>   |                        |
|         | 225.00           | 226.00          | 1.00         | 0.12         |                       |  |                        |
|         | 230.00           | 231.00          | 1.00         | 0.36         | 1.00 m @ 0.36 g/t Au  | 0.4  |                        |
|         | 231.00           | 232.00          | 1.00         | 0.10         |                       |  |                        |
|         | 233.00           | 234.00          | 1.00         | 0.23         | 1.00 m @ 0.23 g/t Au  | 0.2  |                        |
|         |                  |                 | 4 00         | 0.10         |                       |  |                        |
|         | 240.00           | 241.00          | 1.00         | 0.16         |                       | <del>                                     </del> |                        |
|         | 240.00<br>241.00 | 242.00          | 1.00         | 0.25         |                       |  |                        |
|         | 240.00           |                 |              |              | 39.00 m @ 0.87 g/t Au | 34.1   |                        |



| Hole ID  | From             | То               | Interval     | Au<br>(ppm)         | Sig Int > 0.2 g/t Au | m*g/t Au<br>(gpm) | Sig Int >1 g/t Au       |
|----------|------------------|------------------|--------------|---------------------|----------------------|-------------------|-------------------------|
|          | 245.00           | 246.19           | 1.19         | 0.10                |                      | (8)****/          |                         |
|          | 246.19           | 247.00           | 0.81         | 0.47                |                      |                   |                         |
|          | 247.00           | 248.00           | 1.00         | 2.05                |                      |                   |                         |
|          | 248.00           | 249.00           | 1.00         | 1.18                |                      |                   |                         |
|          | 249.00           | 250.00           | 1.00         | 1.38                |                      |                   | 4.00 m @ 1.44 g/t Au    |
|          | 250.00           | 251.00           | 1.00         | 1.15                |                      |                   |                         |
|          | 251.00           | 252.00           | 1.00         | 0.18                |                      |                   |                         |
|          | 252.00           | 253.00           | 1.00         | 0.34                |                      |                   |                         |
|          | 253.00           | 254.00           | 1.00         | 0.61                |                      |                   |                         |
|          | 254.00           | 255.00           | 1.00         | 0.56                |                      |                   |                         |
|          | 255.00           | 256.00           | 1.00         | 0.99                |                      |                   |                         |
|          | 256.00           | 257.00           | 1.00         | 0.19                |                      |                   |                         |
|          | 257.00           | 258.00           | 1.00         | 3.93                |                      |                   | 1.00 m @ 3.93 g/t Au    |
|          | 258.00           | 259.00           | 1.00         | 0.54                |                      |                   | 1.00 III @ 3.93 g/ t Au |
|          | 259.00           | 260.00           | 1.00         | 0.35                |                      |                   |                         |
|          | 260.00           | 261.00           | 1.00         | 0.83                |                      |                   |                         |
|          | 261.00           | 262.00           | 1.00         | 2.38                |                      |                   |                         |
|          | 262.00           | 263.00           | 1.00         | 1.03                |                      |                   |                         |
|          | 263.00           | 264.00           | 1.00         | 0.63                |                      |                   |                         |
|          | 264.00           | 265.00           | 1.00         | 2.28                |                      |                   | 6.00 m @ 1.29 g/t Au    |
|          | 265.00           | 266.00           | 1.00         | 0.16                |                      |                   |                         |
|          |                  |                  |              |                     |                      |                   |                         |
|          | 266.00<br>267.00 | 267.00<br>268.00 | 1.00         | <b>1.25</b><br>0.03 |                      | -                 |                         |
|          |                  |                  |              |                     |                      |                   |                         |
|          | 268.00           | 269.00           | 1.00         | 0.46                |                      |                   |                         |
|          | 269.00           | 270.00           | 1.00         | 0.28                |                      | _                 |                         |
|          | 270.00           | 271.00           | 1.00         | 2.90                |                      |                   |                         |
|          | 271.00<br>272.00 | 272.00<br>273.00 | 1.00<br>1.00 | <b>3.24</b><br>0.70 |                      |                   | 5.00 m @ 1.71 g/t Au    |
|          |                  |                  |              |                     |                      |                   | 5.00 m @ 1.71 g/t Au    |
|          | 273.00           | 274.00<br>275.00 | 1.00         | 0.37<br><b>1.36</b> |                      |                   |                         |
|          | 274.00           |                  | 1.00         |                     |                      | -                 |                         |
|          | 275.00           | 276.00           | 1.00         | 0.25                |                      |                   |                         |
|          | 276.00           | 277.00           | 1.00         | 0.58                |                      |                   |                         |
|          | 277.00           | 278.00           | 1.00         | 0.12                |                      |                   |                         |
|          | 278.00           | 279.00           | 1.00         | 0.03                |                      |                   |                         |
|          | 279.00           | 280.00           | 1.00         | 0.25                |                      |                   |                         |
|          | 280.00           | 281.00           | 1.00         | 0.15                |                      |                   |                         |
|          | 281.00           | 282.00           | 1.00         | 0.12                |                      |                   |                         |
|          | 285.00           | 286.00           | 1.00         | 0.69                | 2.20 @ 6.44 // 4     |                   |                         |
|          | 286.00           | 287.00           | 1.00         | 0.29                | 3.30 m @ 0.44 g/t Au | 1.4               |                         |
|          | 287.00           | 288.30           | 1.30         | 0.35                |                      |                   |                         |
|          | 291.00           | 292.00           | 1.00         | 0.10                |                      |                   |                         |
|          | 292.00           | 293.00           | 1.00         | 0.15                |                      |                   |                         |
|          | 302.00           | 303.00           | 1.00         | 0.10                | 1.00 @ 0.24 - /- 4   | 0.3               |                         |
|          | 311.00           | 312.00           | 1.00         | 0.24                | 1.00 m @ 0.24 g/t Au | 0.2               | 100 0100 /:-            |
|          | 319.00           | 320.00           | 1.00         | 1.03                | 1.00 m @ 1.03 g/t Au | 1.0               | 1.00 m @ 1.03 g/t Au    |
|          | 0.00             | 1.50             | 1.50         | 0.73                | 1.50 m @ 0.73 g/t Au | 1.1               |                         |
| DCD=21== | 1.50             | 2.50             | 1.00         | 0.10                | 100 500 1            |                   |                         |
| DSDD0185 | 72.00            | 73.00            | 1.00         | 0.28                | 1.00 m @ 0.28 g/t Au | 0.3               |                         |
|          | 118.00           | 119.00           | 1.00         | 0.12                |                      |                   |                         |
|          | 216.00           | 217.00           | 1.00         | 0.12                |                      |                   |                         |
|          | 34.00            | 35.00            | 1.00         | 1.50                |                      |                   | 1.00 m @ 1.50 g/t Au    |
|          | 35.00            | 36.00            | 1.00         | 0.12                |                      |                   |                         |
| DSDD0186 | 36.00            | 37.00            | 1.00         | 0.26                | 4.59 m @ 3.26 g/t Au | 15.0              |                         |
|          | 37.00            | 38.00            | 1.00         | 0.47                |                      |                   |                         |
|          | 38.00            | 38.59            | 0.59         | 21.38               |                      |                   | 0.59 m @ 21.38 g/t Au   |
|          | 39.00            | 40.00            | 1.00         | 0.43                | 1.00 m @ 0.43 g/t Au | 0.4               |                         |



| Hole ID   | From                | То     | Interval | Au<br>(ppm) | Sig Int > 0.2 g/t Au     | m*g/t Au<br>(gpm) | Sig Int >1 g/t Au        |
|-----------|---------------------|--------|----------|-------------|--------------------------|-------------------|--------------------------|
|           | 42.43               | 43.50  | 1.07     | 0.11        |                          | (0)               |                          |
|           | 58.50               | 59.00  | 0.50     | 0.22        | 0.50 m @ 0.22 g/t Au     | 0.1               |                          |
|           | 63.00               | 64.00  | 1.00     | 0.39        | 1.00 m @ 0.39 g/t Au     | 0.4               |                          |
|           | 1.00                | 2.00   | 1.00     | 0.16        |                          |                   |                          |
|           | 2.00                | 2.57   | 0.57     | 0.12        |                          |                   |                          |
| DSDD0188  | 89.58               | 91.00  | 1.42     | 0.10        |                          |                   |                          |
|           | 98.00               | 99.00  | 1.00     | 1.13        | 2.40 @ 0.04 /- 4         | 2.2               | 1.00 m @ 1.13 g/t Au     |
|           | 99.00               | 100.40 | 1.40     | 0.81        | 2.40 m @ 0.94 g/t Au     | 2.3               |                          |
|           | 0.00                | 0.63   | 0.63     | 0.21        | 0.63 m @ 0.21 g/t Au     | 0.1               |                          |
|           | 3.00                | 4.50   | 1.50     | 0.11        |                          |                   |                          |
|           | 16.50               | 17.57  | 1.07     | 0.12        |                          |                   |                          |
|           | 18.00               | 19.50  | 1.50     | 0.43        | 1.50 m @ 0.43 g/t Au     | 0.6               |                          |
|           | 33.00 <sup>15</sup> | 33.87  | 0.87     | 0.29        | 0.87 m @ 0.29 g/t Au     | 0.2               |                          |
|           | 35.21               | 36.00  | 0.79     | 3.55        | 0.79 m @ 3.55 g/t Au     | 2.8               | 0.79 m @ 3.55 g/t Au     |
|           | 37.26               | 38.21  | 0.95     | 0.67        | 0.95 m @ 0.67 g/t Au     | 0.6               |                          |
|           | 39.00               | 40.50  | 1.50     | 0.56        |                          |                   |                          |
|           | 40.50               | 42.00  | 1.50     | 0.93        |                          |                   |                          |
|           | 42.00               | 43.50  | 1.50     | 0.99        |                          |                   |                          |
|           | 43.50               | 45.00  | 1.50     | 0.41        |                          |                   |                          |
|           | 45.00               | 46.50  | 1.50     | 1.46        |                          |                   | 1.50 m @ 1.46 g/t Au     |
|           | 46.50               | 48.00  | 1.50     | 0.81        |                          |                   |                          |
|           | 48.00               | 49.50  | 1.50     | 0.89        |                          |                   |                          |
|           | 49.50               | 51.00  | 1.50     | 3.39        |                          |                   | 1.50 m @ 3.39 g/t Au     |
|           | 51.00               | 52.50  | 1.50     | 0.84        | 21.73 m @ 1.01 g/t Au    | 21.8              |                          |
|           | 52.50               | 54.00  | 1.50     | 0.80        |                          |                   |                          |
|           | 54.00               | 55.00  | 1.00     | 0.30        |                          |                   |                          |
|           | 55.00               | 56.00  | 1.00     | 1.60        |                          |                   | 1.00 m @ 1.60 g/t Au     |
|           | 56.00               | 57.00  | 1.00     | 0.65        |                          |                   |                          |
|           | 57.00               | 58.00  | 1.00     | 0.19        |                          |                   |                          |
|           | 58.00               | 59.00  | 1.00     | 1.31        |                          |                   | 1.00 m @ 1.30 g/t Au     |
| OSDD0190A | 59.00               | 60.00  | 1.00     | 0.26        |                          |                   |                          |
|           | 60.00               | 60.73  | 0.73     | 1.24        |                          |                   | 0.73 m @ 1.24 g/t Au     |
|           | 61.50               | 62.50  | 1.00     | 1.02        | 2.06 m @ 1.03 g/t Au     | 2.1               | 2.06 m @ 1.03 g/t Au     |
|           | 62.50               | 63.56  | 1.06     | 1.04        | 2.00 11 @ 1.00 g, t / tu | 2.1               | 2.00 111 @ 2.100 6/ 1744 |
|           | 63.56               | 65.00  | 1.44     | 0.12        |                          |                   |                          |
|           | 65.00               | 66.00  | 1.00     | 0.09        |                          |                   |                          |
|           | 66.00               | 67.00  | 1.00     | 0.09        |                          |                   |                          |
|           | 67.00               | 68.00  | 1.00     | 0.06        |                          |                   |                          |
|           | 68.00               | 69.00  | 1.00     | 0.11        |                          |                   |                          |
|           | 69.00               | 70.00  | 1.00     | 0.25        |                          |                   |                          |
|           | 70.00               | 71.00  | 1.00     | 0.45        |                          |                   |                          |
|           | 71.00               | 72.00  | 1.00     | 2.29        |                          |                   |                          |
|           | 72.00               | 73.00  | 1.00     | 4.93        |                          |                   | 4.00 m @ 3.63 g/t Au     |
|           | 73.00               | 74.00  | 1.00     | 2.38        |                          |                   | C area gi i i i          |
|           | 74.00               | 75.00  | 1.00     | 4.92        |                          |                   |                          |
|           | 75.00               | 76.00  | 1.00     | 0.13        | 29.00 m @ 1.46 g/t Au    | 42.4              |                          |
|           | 76.00               | 77.00  | 1.00     | 4.12        | 2 30 3                   |                   |                          |
|           | 77.00               | 78.00  | 1.00     | 1.26        |                          |                   |                          |
|           | 78.00               | 79.00  | 1.00     | 1.46        |                          |                   |                          |
|           | 79.00               | 80.00  | 1.00     | 0.75        |                          |                   | 7.00 m @ 1.58 g/t Au     |
|           | 80.00               | 81.00  | 1.00     | 0.58        |                          |                   |                          |
|           | 81.00               | 82.00  | 1.00     | 1.37        |                          |                   |                          |
|           | 82.00               | 83.00  | 1.00     | 1.55        |                          |                   |                          |

\_

<sup>&</sup>lt;sup>15</sup> 66m @ 1.07 g/t Au interval calculated using 0.1 g/t Au cut-off grade and includes 4.16m set to zero grade (4 non-consecutive intervals not recovered due to poor ground conditions)



| Hole ID | From   | То     | Interval | Au    | Sig Int > 0.2 g/t Au | m*g/t Au | Sig Int >1 g/t Au    |
|---------|--------|--------|----------|-------|----------------------|----------|----------------------|
|         |        |        |          | (ppm) |                      | (gpm)    |                      |
|         | 83.00  | 84.00  | 1.00     | 0.34  |                      |          |                      |
|         | 84.00  | 85.00  | 1.00     | 9.97  |                      | İ        | 1.00 m @ 9.97 g/t Au |
|         | 85.00  | 86.00  | 1.00     | 0.22  |                      | İ        |                      |
|         | 86.00  | 87.00  | 1.00     | 0.76  |                      |          |                      |
|         | 87.00  | 88.00  | 1.00     | 0.49  |                      |          |                      |
|         | 88.00  | 89.00  | 1.00     | 0.10  |                      |          |                      |
|         | 89.00  | 90.00  | 1.00     | 1.07  |                      |          | 1.00 m @ 1.06 g/t Au |
|         | 90.00  | 91.00  | 1.00     | 0.93  |                      |          |                      |
|         | 91.00  | 92.00  | 1.00     | 0.27  |                      |          |                      |
|         | 92.00  | 93.00  | 1.00     | 0.01  |                      |          |                      |
|         | 93.00  | 94.00  | 1.00     | 0.13  |                      |          |                      |
|         | 94.00  | 95.00  | 1.00     | 0.24  |                      |          |                      |
|         | 95.00  | 96.00  | 1.00     | 0.03  |                      |          |                      |
|         | 96.00  | 97.00  | 1.00     | 0.81  |                      |          |                      |
|         | 97.00  | 98.00  | 1.00     | 0.63  |                      |          |                      |
|         | 98.00  | 99.00  | 1.00     | 0.17  |                      |          |                      |
|         | 158.00 | 159.00 | 1.00     | 0.14  |                      |          |                      |
|         | 164.00 | 165.00 | 1.00     | 0.41  |                      |          |                      |
|         | 165.00 | 166.00 | 1.00     | 0.01  | 3.00 m @ 0.22 g/t Au | 0.7      |                      |
|         | 166.00 | 167.00 | 1.00     | 0.24  |                      |          |                      |
|         | 168.80 | 170.00 | 1.20     | 0.11  |                      |          |                      |
|         | 255.00 | 256.00 | 1.00     | 0.54  | 1.00 m @ 0.54 g/t Au | 0.5      |                      |



## **About Aurum**

Aurum Resources (ASX:AUE) is an Australian based gold exploration company focused on discovery and development of major gold projects in Côte d'Ivoire, West Africa. Aurum has 2.47Moz gold resources coming from two gold projects, the 1.6Moz Boundiali Gold Project and the 0.87Moz Napié Gold Project. Aurum owns and runs eight (8) diamond drill rigs allowing it to explore faster and more cost effectively than its peers.

Statement of Boundiali Mineral Resources by Deposit as at 29 December 2024. Reported at 0.5 g/t Au cut off within pit shells; and 1.0 g/t Au cut off below the pit shells<sup>16</sup>

|      |           |          | Oxide    |        |          | Transition | 7       |          | Fresh     |           |          | Total |           |
|------|-----------|----------|----------|--------|----------|------------|---------|----------|-----------|-----------|----------|-------|-----------|
| Area | Class     | Quantity | A (m/t)  | Au     | Quantity | A (a/t)    | Au      | Quantity | A ( (a/t) | Au        | Quantity | Au    | Au        |
|      |           | (Mt)     | Au (g/t) | (Oz)   | (Mt)     | Au (g/t)   | (KOz)   | (Mt)     | Au (g/t)  | (KOz)     | (Mt)     | (g/t) | (KOz)     |
|      | Indicated | 0.8      | 1.1      | 30,000 | 0.7      | 1.2        | 30,000  | 2.4      | 1.0       | 80,000    | 3.9      | 1.1   | 130,000   |
| BST  | Inferred  | 0.6      | 1.0      | 20,000 | 1.3      | 1.0        | 40,000  | 5.1      | 1.0       | 160,000   | 7.1      | 1.0   | 220,000   |
|      | Sub Total | 1.4      | 1.1      | 50,000 | 2.0      | 1.0        | 70,000  | 7.6      | 1.0       | 240,000   | 11.0     | 1.0   | 360,000   |
|      | Indicated |          |          |        |          |            |         |          |           |           |          |       |           |
| BDT1 | Inferred  | 0.8      | 0.9      | 20,000 | 0.3      | 0.9        | 10,000  | 10.8     | 0.9       | 310,000   | 11.9     | 0.9   | 340,000   |
|      | Sub Total | 0.8      | 0.9      | 20,000 | 0.3      | 0.9        | 10,000  | 10.8     | 0.9       | 310,000   | 11.9     | 0.9   | 340,000   |
|      | Indicated |          |          |        |          |            |         |          |           |           |          |       |           |
| BDT2 | Inferred  | 0.1      | 0.8      | 3,000  | 2.1      | 0.8        | 60,000  | 14.1     | 0.8       | 380,000   | 16.3     | 0.8   | 440,000   |
|      | Sub Total | 0.1      | 0.8      | 3,000  | 2.1      | 0.8        | 60,000  | 14.1     | 0.8       | 380,000   | 16.3     | 0.8   | 440,000   |
|      | Indicated |          |          |        |          |            |         |          |           |           |          |       |           |
| BMT1 | Inferred  | 0.3      | 1.0      | 10,000 | 0.1      | 1.0        | 3,000   | 7.1      | 1.3       | 288,000   | 7.5      | 1.2   | 300,000   |
|      | Sub Total | 0.3      | 1.0      | 10,000 | 0.1      | 1.0        | 3,000   | 7.1      | 1.3       | 288,000   | 7.5      | 1.2   | 300,000   |
|      | Indicated |          |          |        |          |            |         |          |           |           |          |       |           |
| BMT3 | Inferred  | 0.2      | 1.1      | 10,000 | 0.3      | 1.1        | 10,000  | 3.8      | 1.1       | 130,000   | 4.2      | 1.1   | 150,000   |
|      | Sub Total | 0.2      | 1.1      | 10,000 | 0.3      | 1.1        | 10,000  | 3.8      | 1.1       | 130,000   | 4.2      | 1.1   | 150,000   |
|      | Indicated | 0.8      | 1.2      | 30,000 | 0.7      | 1.3        | 30,000  | 2.4      | 1.0       | 80,000    | 3.9      | 1.0   | 130,000   |
| All  | Inferred  | 2.0      | 1.0      | 60,000 | 4.1      | 0.9        | 120,000 | 40.8     | 1.0       | 1,270,000 | 47.0     | 1.0   | 1,450,000 |
|      | Total     | 2.8      | 1.0      | 90,000 | 4.8      | 1.0        | 150,000 | 43.3     | 1.0       | 1,350,000 | 50.9     | 1.0   | 1,590,000 |

**Napié Mineral Resource Estimate**; On 14 June 2022, a maiden Mineral Resource Estimate was reported in accordance with JORC (2012) comprising two deposits, Tchaga and Gogbala.<sup>17</sup>

| Deposit         | Category | Tonnes (Mt) | Grade (g/t Au) | Au (koz) |
|-----------------|----------|-------------|----------------|----------|
| Tchaga          | Inferred | 14.6        | 1.16           | 545      |
| Gogbala         | Inferred | 7.8         | 1.29           | 323      |
| Global Resource | Total    | 22.5        | 1.20           | 868      |

Resources reported at a cut-off grade of 0.6g/t gold. Differences may occur in totals due to rounding.

<sup>17</sup> "Napié Project Listing Rule 5.6 Disclosure (Amended)" released to the Australian Securities Exchange on 4 February 2025 and available to view on www.asx.com.au.

<sup>&</sup>lt;sup>16</sup> "Aurum delivers 1.6Moz Maiden JORC Resource at Boundiali Gold Project" released to the Australian Securities Exchange on 30 December 2024 and amended on 31 December 2024 and available to view on www.asx.com.au.



# **Boundiali Gold Project (1.6Moz)**

The flagship 1.6Moz Boundiali Gold Project is comprised of four neighbouring exploration tenements and is located within the same greenstone belt as Resolute's large Syama (11.5Moz) gold mine and Perseus' Sissingué (1.4 Moz) gold mine to the north and Montage Gold's 4.5Moz Koné project located to the south. Barrick's Tongon mine (5.0Moz) is located to the northeast (Figure 1 and Figure 2):

- 1) Boundiali Minex Tenement PR0893 ("**BM**"), 400km², holder Minex West Africa, of which Aurum holds 80% (through its fully owned subsidiary Plusor Global Pty Ltd "Plusor") and can hold interest of between 80-88% in a mining licence.
- 2) Boundiali DS tenement PR808 ("**BD**"), 260km², holder DS Resources Joint Venture Company, of which Aurum is 80% share capital owner through its fully owned subsidiary Plusor.
- Boundiali South tenement ("BST") 100%, 167.34km² is located directly south of Aurum's BD and BM tenement. Application for mining exploitation licence was lodged with the Ministry of Mines, Petroleum and Energy in March 2025.
- 4) Boundiali North tenement PR283 ("**BN**"), 208.87km2, under renewal, Aurum to earn up to 70% interest through its wholly owned subsidiary Plusor.

### BM gold project JV 80% interest

- Can earn 80-88% interest in future gold production company (Government gets 10% free carry from local partner):
  - o 80% if local partner contributes 11% capex
  - o 85% if local partner does not contribute capex they go to 5% free carry
  - o 88% if local partner sells us 3% of their interest they go to 2% free carry

# BD gold project JV 80% interest

- Can earn 80-88% interest in future gold production company (Government gets 10% free carry from local partner):
  - 80% if local partner contributes 11% capex
  - 85% if local partner does not contribute capex they go to 5% free carry
  - o 88% if local partner sells us 3% of their interest they go to 2% free carry

## BST gold project 100% interest

- Application for mining exploitation licence was lodged with the Ministry of Mines, Petroleum and Energy in March 2025.
- 90% interest in future gold production company (Government get 10% free carry from Aurum interest)

## BN gold project JV

Aurum is earning interest through carrying out exploration to earn 70% interest in three stages:

- Stage 1: Aurum earns 35% interest by spending USD 1.2 million within 36 months of license grant
- Stage 2: Aurum earns 51% interest by spending USD 2.5 million within 60 months of license grant



- Stage 3: Aurum earns 70% interest upon completion of a pre-feasibility study on the tenement.
- Diamond drilling conducted by Aurum will be valued at US\$140 per meter for expenditure calculations
- Upon grant of a mining exploitation license, the ownership structure will be: Aurum (70%), GNRR (20%), Ivorian Government (10%)

## **Encore JV Project**

- Applications (No. 1740 and No. 1745) totalling nearly 320km2 are strategically located between Aurum's existing BD and BST tenements and south of BM, offering growth potential for its 1.6Moz Boundiali Gold Project.
- Staged earn-in agreement aligns expenditure with milestones for each permit area:
  - o Path to 51% interest: 4,000m diamond drilling.
  - Path to 80% interest: Additional 8,000m diamond drilling (total 12,000m) OR US\$2.5 million nominal expenditure.

### Mako Gold

Wholly owned subsidiary of Aurum and holds the following projects:

- 0.87Moz Napié Gold Project. 90% Mako and African American Investment Fund (AAIF) has a 10% interest in the Napié Project free carried to completion of a feasibility study.
- Korhogo Project (100%), significant manganese discovery
- Brobo Project (100%), prospective for lithium/rare earths



# Section 1 of the JORC Code, 2012 Edition – Table 1

# **Sampling Techniques and Data**

| Criteria                 | JORC Code explanation  | Commentary  |
|--------------------------|--|---|
| Sampling<br>techniques   | <ul> <li>Nature and quality of sampling (e.g. cut channels, random chips, or specific specialised industry standard measurement tools appropriate to the minerals under investigation, such as down hole gamma sondes, or handheld XRF instruments, etc). These examples should not be taken as limiting the broad meaning of sampling.</li> <li>Include reference to measures taken to ensure sample representivity and the appropriate calibration of any measurement tools or systems used.</li> <li>Aspects of the determination of mineralisation that are Material to the Public Report. In cases where 'industry standard' work has been done this would be relatively simple (eg 'reverse circulation drilling was used to obtain 1 m samples from which 3 kg was pulverised to produce a 30 g charge for fire assay'). In other cases more explanation may be required, such as where there is coarse gold that has inherent sampling problems. Unusual commodities or mineralisation types (eg submarine nodules) may warrant disclosure of detailed information.</li> </ul> | <ul> <li>Samples were collected using diamond drilling techniques generally angled at 50° towards north-northwest to optimally intersect the mineralised zones.</li> <li>Diamond core was logged both for geological and mineralised structures as noted above. The core was then cut in half using a diamond brick cutting saw on 1m intervals. Typically the core was sampled to geological intervals as defined by the geologist within the even two metre sample intervals utilised. The righthand side of the core was always submitted for analysis with the left side being stored in trays on site.</li> <li>Sampling and QAQC procedures were carried out to industry standards.</li> <li>Sample preparation and assay was completed by independent international accredited laboratory MSALABS. Following cutting or splitting, the samples were bagged by the Client employees and then sent to the laboratory for preparation. These samples were subsequently sent to MSALABS at Yamoussoukro for analysis via 500g Photon Assay.</li> </ul> |
| Drilling<br>techniques   | Drill type (eg core, reverse circulation, open-hole hammer, rotary air blast, auger, Bangka, sonic, etc) and details (eg core diameter, triple or standard tube, depth of diamond tails, face-sampling bit or other type, whether core is oriented and if so, by what method, etc).  | Diamond drilling carried out with mostly<br>NTW and some HQ sized equipment. PQ-<br>size rods and casing were used at the top<br>the holes to stabilise the collars although<br>no samples were taken from the PQ size<br>core.   |
| Drill sample<br>recovery | <ul> <li>Method of recording and assessing core and chip sample recoveries and results assessed.</li> <li>Measures taken to maximise sample recovery and ensure representative nature of the samples.</li> <li>Whether a relationship exists between sample recovery and grade and whether sample bias may have occurred due to preferential loss/gain of fine/coarse material.</li> </ul>   | Diamond drilling core recoveries ranged<br>between 85% and 100% for all holes with<br>no significant issues noted.  |
| • Logging                | Whether core and chip samples have been geologically and geotechnically logged to a level of detail to support appropriate Mineral Resource estimation, mining   | All holes were field logged by company<br>geologists. Lithological, alteration and<br>mineralogical nomenclature of the deposit<br>as well as sulphide content were recorded.   |



| Criteria  | JORC Code explanation   | Commentary   |
|---|---|--|
| Sub-<br>sampling<br>techniques<br>and sample<br>preparation | studies and metallurgical studies.  Whether logging is qualitative or quantitative in nature. Core (or costean, channel, etc) photography.  The total length and percentage of the relevant intersections logged.  If core, whether cut or sawn and whether quarter, half or all core taken.  If non-core, whether riffled, tube sampled, rotary split, etc and whether sampled wet or dry.  For all sample types, the nature, quality and appropriateness of the sample preparation technique.  Quality control procedures adopted for all sub-sampling stages to maximise representivity of samples.  Measures taken to ensure that the sampling is representative of the in-situ material collected, including for instance results for field duplicate/second-half sampling.  Whether sample sizes are appropriate to the grain size of the material being sampled. | <ul> <li>Commentary         <ul> <li>Metallurgical, Geotechnical and structural data has been recorded</li> <li>Photography and recovery measurements were carried out by assistants under a geologist's supervision.</li> <li>All drill holes were logged in full.</li> <li>Logging was qualitative and quantitative in nature.</li> </ul> </li> <li>NTW core cut in half using a core saw. Typically, the core was sampled to major geological intervals as defined by the geologist within the even two metre sample intervals utilised. All samples were collected from the same side of the core.</li> <li>Sample sizes are considered appropriate to correctly represent the moderately nuggetty gold mineralisation based on: the style of mineralisation, the thickness and consistency of the intersections, the sampling methodology and assay value ranges for Au.</li> <li>The entire sample was crushed to 70% passing 2mm.</li> <li>Crushed sample was split to produce 500g sample for analysis and the remaining reject kept for checks.</li> <li>Field QC procedures involved the use of 2 types of certified reference materials (1 in 20) which is certified by Geostats Ltd,</li> <li>Primary DD duplicate: Generated by cutting the remaining half core into a ¼ and</li> </ul> |
| Quality of assay data and laboratory tests                  | <ul> <li>The nature, quality and appropriateness of the assaying and laboratory procedures used and whether the technique is considered partial or total.</li> <li>For geophysical tools, spectrometers, handheld XRF instruments, etc, the parameters used in determining the analysis including instrument make and</li> </ul>  | sampled.  Coarse blank samples: Inserted 1 in every 20 samples  Laboratory Internal Duplicates and Standards  Sample sizes are considered appropriate to correctly represent the moderately nuggetty gold mineralisation based on: the style of mineralisation, the thickness and consistency of the intersections, the sampling methodology and assay value ranges for gold  The analytical technique used is Chrysos™ PhotonAssay methodology. This uses a high-energy X-ray source that is used to irradiate large mineral samples, typically about 500g compared to the 50g of the fire assay. The X-rays induce short-lived changes in the structure of any gold nuclei present. As the excited gold nuclei return to   |



| Criteria                                       | JORC Code explanation   | Commentary   |
|--|---|--|
| Criteria                                       | model, reading times, calibrations factors applied and their derivation, etc.  Nature of quality control procedures adopted (eg standards, blanks, duplicates, external laboratory checks) and whether acceptable levels of accuracy (i.e. lack of bias) and precision have been established.   | their ground state, they emit a characteristic gamma-ray signature, the intensity of which is directly proportional to the concentration of gold. The penetrating nature of Chrysos™ PhotonAssay provides much higher energy than those used in conventional X-ray fluorescence (XRF), which provides a true bulk analysis of the entire sample. Samples are presented into a fully automatic process where samples are irradiated, measured, data collection and reporting.  No geophysical tools were used to determine any element concentrations used for this report.  Sample preparation checks for fineness were carried out by the laboratory as part of internal procedures to ensure the grind size was being attained. Laboratory QAQC includes the use of internal standards using certified reference material, and pulp replicates. No anomalous assays were noted in information provided to the Client.  The QAQC results confirm that acceptable levels of accuracy and precision have been established for the Classifications applied (exploration results only). |
| Verification<br>of sampling<br>and<br>assaying | <ul> <li>The verification of significant intersections by either independent or alternative company personnel.</li> <li>The use of twinned holes.</li> <li>Documentation of primary data, data entry procedures, data verification, data storage (physical and electronic) protocols.</li> <li>Discuss any adjustment to assay data.</li> </ul> | <ul> <li>NA</li> <li>No holes have been twinned</li> <li>No adjustment to assay data</li> <li>Logging records were mostly registered in physical format and were input into a digital format. The core photographs, collar coordinates and down the hole surveys were received in digital format.</li> <li>Assay values that were below detection limit were adjusted to equal half of the detection limit value. Un-sampled intervals were assumed to have no mineralisation and they were therefore set to blank in the database, however these are minimal.</li> </ul>  |
| Location of<br>data points                     | <ul> <li>Accuracy and quality of surveys used to locate drill holes (collar and down-hole surveys), trenches, mine workings and other locations used in Mineral Resource estimation.</li> <li>Specification of the grid system used.</li> <li>Quality and adequacy of topographic control.</li> </ul>   | <ul> <li>DD collar positions were initially located using a handheld GPS with a location error of +/3m.</li> <li>The datum employed is WGS84, Zone 29</li> <li>All drill hole locations are then surveyed utilising the differential GPS methods by both company and third party surveyors.</li> <li>DGPS system utilised is typically within a 10 cm accuracy range which is suitable for the classification applied.</li> </ul>  |



| Criteria  | JORC Code explanation  | Commentary   |
|---|--|--|
| Data     spacing     and     distribution                           | <ul> <li>Data spacing for reporting of Exploration<br/>Results.</li> <li>Whether the data spacing and distribution<br/>is sufficient to establish the degree of<br/>geological and grade continuity<br/>appropriate for the Mineral Resource and<br/>Ore Reserve estimation procedure(s) and<br/>classifications applied.</li> <li>Whether sample compositing has been<br/>applied.</li> </ul>     | <ul> <li>Drillholes were completed on variable line spacings (from 100m to 50m) and orientations.</li> <li>The drill hole spacing and distribution is considered sufficient to establish the degree of continuity appropriate for the Inferred Mineral Resource estimation procedures.</li> <li>The samples were not composited prior to assay.</li> </ul> |
| Orientation<br>of data in<br>relation to<br>geological<br>structure | <ul> <li>Whether the orientation of sampling achieves unbiased sampling of possible structures and the extent to which this is known, considering the deposit type.</li> <li>If the relationship between the drilling orientation and the orientation of key mineralised structures is considered to have introduced a sampling bias, this should be assessed and reported if material.</li> </ul> | Drill holes were drilled approximately at right angles to the anticipated strike of the target geochemical anomaly and orthogonal to the interpreted mineralisation orientation.   |
| Sample<br>security  | The measures taken to ensure sample security.  | Chain of custody is managed by the Client's senior site geologists and geotechnicians.  Samples are stored in a core shed at site and samples were delivered to the laboratory by client geologists. Client employees have no further involvement in the preparation or analysis of the samples.   |
| Audits or reviews   | The results of any audits or reviews of sampling techniques and data.  | Detailed reviews of sampling techniques<br>were carried out on the site visit by RPM in<br>October 2024 and follow up visit in March<br>2025.  |

AURUM RESOURCES LIMITED | ACN 17 650 477 286 | +61 8 6559 1792 Unit 1/1 Centro Ave, SUBIACO, PERTH, WA 6008 | www.aurumres.com.au



| <ul> <li>Section 2 of the J</li> </ul>           | ORC Code, 2012 Edition – Table 1   |  |
|--|--|--|
| <ul> <li>Criteria</li> </ul>                     | JORC Code explanation  | Commentary   |
| Mineral<br>tenement and<br>land tenure<br>status | <ul> <li>Type, reference name/number, location and ownership including agreements or material issues with third parties such as joint ventures, partnerships, overriding royalties, native title interests, historical sites, wilderness or national park and environmental settings.</li> <li>The security of the tenure held at the time of reporting along with any known impediments to obtaining a license to operate in the area.</li> </ul> | <ul> <li>Exploration results are from the Boundiali project area</li> <li>PR893 (BM),400km2, holder Minex West Africa, of which Aurum has earnt 80% interest and can earn up to 88% in a mining licence through its fully owned subsidiary Plusor Global Pty Ltd ("Plusor"). Boundiali DS tenement PR808 ("BD"), 260km2, holder DS Resources Joint Venture Company, of which Aurum is 80% share capital owner through its fully owned subsidiary Plusor.</li> <li>There are no impediments to working in the area.</li> </ul>  |
| Exploration<br>done by other<br>parties          | Acknowledgment and appraisal of<br>exploration by other parties.   | <ul> <li>The exploration results reported in this announcement are from work undertaken by PlusOr a wholly owned subsidiary of Aurum Resources Limited</li> <li>The license area is known as a prospective region for gold and recent artisanal workings revealed the presence of primary gold mineralisation in artisanal pits and small-scale underground mining.</li> </ul>   |
| • Geology  | Deposit type, geological setting and style of mineralisation.  | <ul> <li>The Boundiali Deposits are located within the Proterozoic Birimian rocks of the Man shield. It is situated on, 100km west of from the Korhogo in the northern part of the Côte d'Ivoire. They are located in the Bagoué- Syama shear zone within the sedimentary rock with minor associated intrusions of mafic dykes and late-stage granitoids. The various rock units trend NS to NNE similar to the regional metamorphic grade. The regional trend is NE to N.</li> <li>The Boundiali deposits resemble typical shear zone deposits of the West African granite-greenstone terrane. The deposits themselves are associated with a major regional shear zone and are developed in a sandstone. Mineralisation may be spatially related to the emplacement of intrusives. The gold mineralisation is mesothermal in origin and occurs as free gold in quartz vein stockworks and zones of silicification, associated with pyrite and chalcopyrite. The gold mineralisation is found in linear zones with the contacts showing evidence of shearing. Free gold is frequently observed. Alteration is weak to</li> </ul> |



| <ul><li>Criteria</li></ul> | JORC Code explanation   | Commentary   |
|----------------------------|---|--|
|                            |   | <ul> <li>strong depending on the development of the system typically being sericite.</li> <li>Two types of deformation are present in the drill cores: ductile deformation and brittle deformation. The gold mineralisation is related to deformed</li> </ul>  |
|                            |   | sandstone and graywacke, in shear zones, with sulphides (mainly pyrite and minor chalcopyrite) associated with visible gold. Alteration is characterized by chlorite, sericite, calcite, secondary quartz and disseminated pyrite. This assemblage is well developed in schistose, foliated rocks with presence of quartz veins or veinlets. |
| Drill hole                 | A summary of all information material to  | Complete drill hole data has been  |
| information                | the under-standing of the exploration   | provided.  |
|                            | results including a tabulation of the   | Drill hole collar locations are shown in   |
|                            | following information for all Material drill holes:                                     | figures in main body of announcement.  |
|                            | <ul> <li>easting and northing of the drill hole collar</li> </ul>                       |  |
|                            | elevation or RL (Reduced Level – elevation  |  |
|                            | above sea level in metres) of the drill hole collar                                     |  |
|                            | dip and azimuth of the hole   |  |
|                            | down hole length and interception depth   |  |
|                            | hole length   |  |
|                            | If the exclusion of this information is   |  |
|                            | justified on the basis that the information is not Material and this exclusion does not |  |
|                            | detract from the understanding of the   |  |
|                            | report, the Competent Person should   |  |
|                            | clearly explain why this is the case.   |  |
| • Data                     | In reporting Exploration Results, weighting   | Assay Intervals are shown in detail.   |
| aggregation<br>methods     | averaging techniques, maximum and/or  | Drilling intervals are predominantly 1m.   |
| metnoas                    | minimum grade truncations (e.g. cutting of high grades) and cut-off grades are          | <ul> <li>Metal equivalent values are not being<br/>reported.</li> </ul>  |
|                            | usually Material and should be stated.  | reporteu.  |
|                            | Where aggregate intercepts incorporate  |  |
|                            | short lengths of high-grade results and   |  |
|                            | longer lengths of low-grade results, the  |  |
|                            | procedure used for such aggregation   |  |
|                            | should be stated and some typical examples of such aggregations should be               |  |
|                            | shown in detail.  |  |
|                            | The assumptions used for any reporting of   |  |
|                            | metal equivalent values should be clearly   |  |
|                            | stated.   |  |
| Relationship               | These relationships are particularly  important in the constitute of Europeanics        | True widths have not been estimated as  the good given controls on minoralization.   |
| between<br>mineralisation  | important in the reporting of Exploration Results.                                      | the geological controls on mineralisation<br>in these initial drill holes into the prospect  |
| widths and                 | <ul> <li>If the geometry of the mineralisation with</li> </ul>                          | are not yet well understood.   |
| Widtii3 Uilu               | - ij the geometry of the millerunsution with  | are not yet wen understood.  |



| • Criteria                                  | JORC Code explanation  | Commentary  |
|---|--|---|
| intercept<br>lengths                        | respect to the drill hole angle is known, its nature should be reported.  • If it is not known and only the down hole lengths are reported, there should be a clear statement to this effect (e.g. 'down hole length, true width not known').  | The holes were drilled from east to west to test a steeply east dipping foliation in the limited rock exposures seen in the area. The mineralisation lies within what has been interpreted to be a ductile shear zone which would suggest that mineralisation should lie parallel to foliation.   |
| Diagrams                                    | <ul> <li>Appropriate maps and sections (with<br/>scales) and tabulations of intercepts<br/>should be included for any significant<br/>discovery being reported. These should<br/>include but not be limited to a plan view of<br/>drill hole collar locations and appropriate<br/>sectional views.</li> </ul>  | Appropriate diagrams relevant to material<br>results are shown in the body of this<br>announcement.   |
| Balanced     Reporting                      | <ul> <li>Accuracy and quality of surveys used to locate drill holes (collar and down-hole surveys), trenches, mine workings and other locations used in Mineral Resource estimation.</li> <li>Where comprehensive reporting of all Exploration Results is not practicable, representative reporting of both low and high grades and/or widths should be practiced to avoid misleading reporting of Exploration Results.</li> </ul> | <ul> <li>All drill hole and trench collar locations were surveyed utilising handheld GPS methods. Exploration results only being reported.</li> <li>Drilling teams utilised the Reflex EZ-shot instrument to measure deviations in azimuth and inclination angles for all holes; however, vertical holes were not surveyed. The first measurement is taken at 6 m depth, and then at approximately every 30m depth interval and at the end of the hole. being reported</li> </ul> |
| Other<br>substantive<br>exploration<br>data | Other exploration data, if meaningful and material, should be reported including (but not limited to): geological observations; geophysical survey results; geochemical survey results; bulk samples - size and method of treatment; metallurgical test results; bulk density, groundwater, geotechnical and rock characteristics; potential deleterious or contaminating substances.  | All relevant exploration data is either reported in this announcement or has been reported previously by Aurum, Randgold or Predictive Discovery and is referred to in the announcement.  |
| Further work                                | <ul> <li>The nature and scale of planned further work (e.g. tests for lateral extensions or depth extensions or large- scale step-out drilling).</li> <li>Diagrams clearly highlighting the areas of possible extensions, including the main geological interpretations and future drilling areas, provided this information is not commercially sensitive.</li> </ul>   | <ul> <li>The Company intends to continue exploration on the project and this work will include auger, aircore, RC and diamond core drilling, along with further geophysical surveys and geochemical sampling programs.</li> <li>Diagrams included in body of report as deemed appropriate by competent person</li> </ul>  |