

# Important disclaimers

#### **Nature of Document**

This Presentation is provided on the basis that neither the Company nor its respective officers, shareholders, related bodies, corporate, partners, affiliates, employees, representatives or advisers, make any representation or warranty (express or implied) as to the accuracy, reliability, relevance or completeness of the material it contains. Nothing contained in the Presentation is, or may be relied upon, as a promise, representation or warranty, whether as to the past or the future, and the Company hereby excludes all warranties that can be excluded by law.

#### The Presentation

The presentation contains 'forward-looking statements'. As set out in more detail on Slide 20, by their nature, forward-looking statements involve known and unknown risks, uncertainties and other factors because they relate to events and depend on circumstances that may or may not occur in the future, and assumptions which may or may not prove to be correct (and may be beyond the Company's ability to control or predict), any (or all) of which may cause the actual results or performance of the Company to be materially different from the results or performance expressed or implied by such forward-looking statements.

No representation is made that any forward-looking statement will come to pass, that any forecast result will be achieved, or that any assumption on which a forward-looking statement is based is reasonable. Forward-looking statements are made as at the date of this Presentation, and the Company disclaims any obligation or undertaking to release any update of, or revision to, any forward-looking statement contained in this Presentation. contains information relating to Mineral Resources estimates and Ore Reserves estimates. All persons reviewing this Presentation should refer to the JORC resource statements and competent person confirmations in the Appendix to this Presentation (slide 22).

#### **Professional Advice recommended**

All persons reviewing this Presentation should consider seeking appropriate professional advice before making any investment decision. Neither the provision of the Presentation nor any information contained in the Presentation or subsequently communicated to any person in connection with the Presentation is, or should be taken as, constituting the giving of investment advice to any person.

#### **Forward Looking and Cautionary Statement**

As noted above, some statements in this Presentation regarding estimates or future events are forward looking statements.

They include indications of, and guidance on, future earnings, cash flow, costs and financial performance. Forward looking statements include, but are not limited to, statements preceded by words such as "planned", "expected", "projected", "estimated", "may", "scheduled", "intends", "anticipates", "believes", "potential", "could", "nominal", "conceptual" and similar expressions.

Forward looking statements, opinions and estimates included in this Presentation are based on assumptions and contingencies which are subject to change without notice, as are statements about market and industry trends, which are based on interpretations of current market conditions. Forward looking statements are provided as a general guide only and should not be relied on as a guarantee of future performance. Forward looking statements may be affected by a range of variables that could cause actual results to differ from estimated results, and may cause the Company's actual performance and financial results in future periods to materially differ from any projections of future performance or results expressed or implied by such forward looking statements. These risks and uncertainties include but are not limited to liabilities inherent in mine development and production, geological, mining and processing technical problems, the inability to obtain any additional mine licenses, permits and other regulatory approvals required in connection with mining and third party processing operations, competition for among other things, capital, acquisition of reserves, undeveloped lands and skilled personnel, incorrect assessments of the value of acquisitions, changes in commodity prices and exchange rate, currency and interest fluctuations, various events which could disrupt operations and/or the transportation of mineral products, including labour stoppages and severe weather conditions, the demand for and availability of transportation services, the ability to secure adequate financing and management's ability to anticipate and manage the foregoing factors and risks. There can be no assurance that forward looking statements will prove to be correct.

Statements regarding plans with respect to the Company's mineral properties may contain forward looking statements in relation to future matters that can only be made where the Company has a reasonable basis for making those statements. The forward looking statements in this Presentation are based on current expectations, estimates, forecasts and projections about the Company and the industry in which it operates. They do, however, relate to future matters and are subject to various inherent risks and uncertainties. Actual events or results may differ materially from the events or results expressed or implied by any forward looking statements. The past performance of the Company is no guarantee of future performance. You are cautioned not to place undue reliance on any forward looking statement. The forward looking statements in this Presentation reflect views held only as at the date of this Presentation.

None of Horizon Minerals Limited or its directors, officers, employees, agents or contractors makes any representation or warranty (either expressed or implied) as to the accuracy or likelihood of fulfilment of any future looking statement, or any events or results expressed or implied in any forward looking statement, except to the extent required by law. The Company believes that it has a reasonable basis for making the forward looking statements in the Presentation, including with respect to any production targets and financial estimates, based on the information contained in this and previous ASX announcements.



# Australia's Newest Gold Producer



First gold poured at Boorara with gold production set to commence next at Phillips Find



Pursuing a low-risk, low-capital approach to gold production through toll milling and ore sales



Current agreements allow for consistent gold production over the next +12 months



Transformational acquisition of Black Swan plant to enhance **future processing capabilities** 



Cash inflows from newly started gold operations augment already robust cash balance



Well-funded to execute Black Swan studies and exploration growth strategy



Ramp up of production aligned with record gold prices of >A\$4,000/oz Au



Highly experienced Board and Management with **strong** regional expertise



# **Board and Leadership team**



#### Ashok Parekh - Non-Executive Chairman

- Chartered accountant with over 40 years' experience who owns a large Accounting Practice in Kalgoorlie, which he has operated for 38 years
- Awarded the Centenary Medal in 2003 by the Governor General of Australia and was awarded the Meritorious Service Award by the Institute of Chartered Accountants, the highest award granted by the institute in Australia



### **Grant Haywood – Managing Director**

- Mining Engineer with over 30 years' experience in underground and open cut mining operations
- Extensive mining experience managing mining projects from feasibility through to operations for junior and multi-national companies including Goldfields Ltd, Saracen Mineral Holdings and Phoenix Gold Ltd



#### Warren Hallam – Non-Executive Director

- Highly experienced metallurgist and mineral economist with over 25 years' experience financing, developing and operating base metal and gold projects
- Currently also a Non-Executive Director of Poseidon Nickel (appointed in June 2022)
- Has held numerous board and senior executive positions within the resources sector including Metals X, Metals Exploration and Westgold



### **Stephen Guy – Chief Geologist**

- Geologist with over 25 years of experience in exploration, production and project start-ups including open pit and underground operations
- Developed a mining career across Western Australia, NSW and Queensland with companies including BHP, Newcrest, St Barbara Gold, FMG and Gindalbie Metals focusing on gold, copper, nickel, base metals and iron ore



### Julian Tambyrajah – CFO, Company Secretary

- Certified Practicing Accountant and Chartered Company Secretary with more than 30 years' experience in commercial and corporate finance roles in Australia and overseas resource companies, 20 years at CFO level
- Extensive experience covering financial and technocommercial areas including accounting, supply and logistics, project evaluation, feasibility studies, construction and operations management across small and large organisations



### **Brendan Shalders – CEO (Poseidon)**

- Experienced mining executive with over 20 years in the mining and mining services industries.
- Extensive experience in corporate finance, accounting, risk management, leadership and business development
- Will remain in a consulting role for at least three months post Proposed Transaction



# Our strategy

Delivering shareholder value in the strong gold price environment



Generate cashflow from mining projects through a low capital development strategy using regional infrastructure and partners



Apply cashflow towards the development of our major cornerstone assets to become a meaningful standalone gold producer



### **Targeted exploration**

program to build resources, replenish the project pipeline and pursue large new discoveries



## **An active 12 Months**

## Horizon positioned for strong cashflows and future growth

### **Key Strategic Achievements**

#### **June 2024**

Merger completed with **Greenstone Resources** Limited

### **May 2024**

200kt **Toll Milling Agreement** executed with FMR Investments to treat at the Greenfields plant

### **May 2024**

1.24 Mt Ore Purchase
Agreement executed with Norton
Goldfields to treat Boorara ore at
the Paddington plant

### January 2025

First gold poured at Boorara with operations continuing

#### **Poseidon Nickel**

Proposed merger along with \$14m placement to fund operations, drilling and studies<sup>1</sup>

**Completing mid-February 2024** 

#### **Phillips Find**

Project acquired, approvals sought and granted, contracts awarded, mining commenced

First gold by March 2025

#### **Black Swan**

Refurbishment and gold circuit expansion/conversion study

**Commencing March 2025** 



# Proposed transformational acquisition

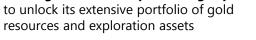
## Horizon to acquire 100% of Poseidon via all-scrip transaction for ~A\$30M

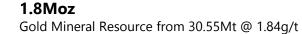
Merger consolidates 1.8Moz Au and highly strategic processing infrastructure for Horizon to transition to the next standalone WA gold producer





Seeking downstream processing capabilities to unlock its extensive portfolio of gold





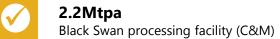
1.44Mt Ore sales and toll milling agreements in place

928km<sup>2</sup> Large, strategic WA Goldfields tenure

Delivery of established mining and **process** infrastructure at an attractive price



Undertaking multi-commodity exploration to identify a pathway to production and support plant refurbishment at Black Swan



381km<sup>2</sup> Large, strategic WA Goldfields landholding

**Brownfield gold targets** Untested anomalies adjacent to Black Swan

Realises an immediate premium for Poseidon **shares**, while retaining full leverage to the strengthened combined asset base

### "Horizon Minerals 2.0"



Alignment of both strategies by combining significant gold resources and establishing gold processing capabilities at Black Swan



Black Swan infrastructure **provides a** production pathway for Horizon's aspiration to reach 100kozpa



Consolidates a large, strategic landholding in the WA Goldfields



**Reinvigorated exploration** targeting mineable ounces for an initial 5-year mine plan



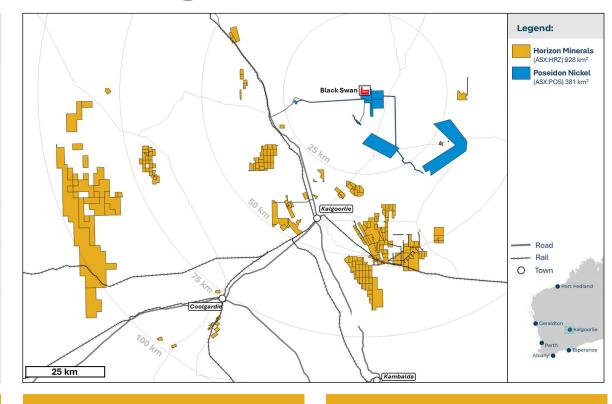
Unlocks shared value in a strong gold price **environment** with a credible strategy to achieve a re-rating as a sustainable gold producer





# Horizon Minerals 2.0 – at a glance

Capital structure	Units	Existing	Pro-forma <sup>(2)</sup>
Share price <sup>(3)</sup>	\$/sh	\$0.048	\$0.048
No. of ordinary shares	М	1,570.7 <sup>(4)</sup>	2,127.0(2)
Market capitalization	\$M	75.4	102.1
Cash and cash equivalents	\$M	9.6(1)	9.6(1)
Debt	\$M	8.4 <sup>(1)</sup>	8.4 <sup>(1)</sup>
Net cash / (debt)	\$M	1.2	1.2
Enterprise value	\$M	74.2	100.9



**1.8**<sub>MOZ</sub>

Gold Mineral Resource from 30.55Mt @ 1.84 g/t Au

+\$30<sub>M</sub>

Estimated free cash flow from ore sale/toll milling agreements

**2.2** Mtpa

Black Swan processing facility located 40km N of Kalgoorlie

1,309km²

Large, strategic WA Goldfields landholding

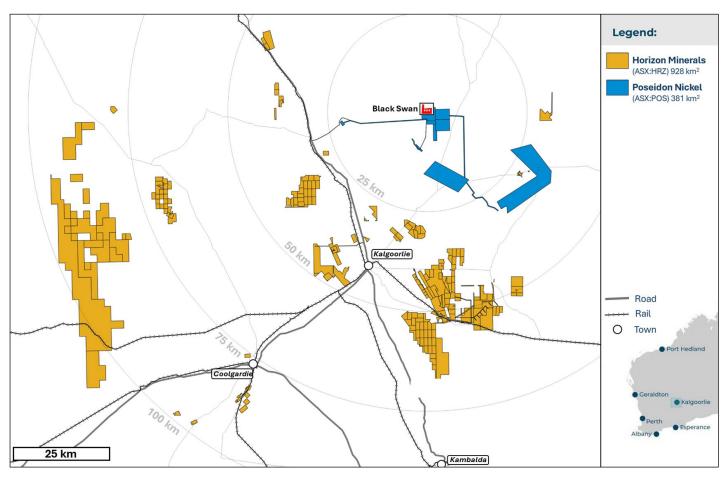




# **Horizon Minerals 2.0 – strategy**

## 1.8Moz of Resources; 2.2Mtpa processing facility; 1,309km<sup>2</sup> of exploration tenure

- Transformational acquisition of Poseidon's 2.2Mtpa Black Swan processing facility (currently on care & maintenance)
  - Estimated replacement value of +\$150M
  - Potential for low-capex refurbishment and conversion for gold processing
- Large existing Resource base and extensive exploration tenure in an attractive geological position centred around Kalgoorlie / Coolgardie
- A reinvigorated exploration strategy focused on defining mineable ounces for Black Swan (subject to successful completion of the Proposed Transaction)
  - Future drilling weighted towards upgrading Resource confidence and extending Resources at baseload deposits
  - Estimated FY25/FY26 drilling budget of ~50,000m<sup>1</sup>
  - Core focus on developing a robust initial 5-year mine plan
- Expedited pathway to becoming a sustainable, high margin gold producer





# A pathway to growth

The Proposed Transaction reflects a sensible strategy to grow

Dual track growth strategy to support Horizon's aim to become a ~100kozpa producer

Acquire Poseidon as cash flow starts

- •Acquisition via recommended schemes of arrangement
- •Secures strategic processing infrastructure in the WA Goldfields
- Mining at Boorara and Phillips Find starting with steady cash flow expected over the next 18 months

Drilling and plant conversion study

- •FID on potential lowcapex refurbishment and conversion for gold processing in H2 CY2025
- Exploration and development strategy focused on defining mineable ounces to support Black Swan feed

Plant refurbishment and operations

- Complete refurbishment of plant front end and addition of gold processing back end
- Commence processing of ore from within the Horizon Resource base
- •Focus on developing a robust 5-year mine plan

Build out the mining pipeline

- •Continue to drill and complete mining studies to extend mine life
- Assess potential to process other ore sources through JVs, toll treatment and acquisition to further extend mine life

**Today** 



## First Gold Pour at Boorara

## Commencement of continuous gold production over the next 14 months

- First gold pour from the Boorara Gold Project achieved on 14 January 2025
- First stockpile of 54,604 dmt @ 0.8g/t Au hauled to Norton Gold Fields' Paddington Mill over December 2024 and January 2025 for processing
- Binding Ore Sale Agreement with for processing 1.24Mt of Boorara ore at Paddington
  - Little-to-no upfront capital investment (\$0.45M) carried by mining contractor and repaid via cash flows
  - +\$30M free cash flow at A\$3,600/oz gold price is now above A\$4,000/oz
- First ore recoveries of 90% for approximately 1,200 oz recovered
- Mining continues at Boorara pits 2 and 4 building the next stockpile for haulage.

#### **Summary of Boorara Study Key Outcomes**

Measure	Ore Reserve study @ A\$3,300/oz	Contract pricing @ A\$3,600/oz
Total pit volume (MBCM)	4.37	4.37
Stripping ratio (waste: ore)	6.1	6.1
Mined ore (Mt)	1.24	1.24
Gold grade (g/t)	1.24	1.24
Milling recovery average (%)	92.5	92.5
Recovered gold (koz)	45.8	45.8
Capital costs (A\$M)	0.45	0.45
Free cashflow (A\$M)	19.9	30.0

# **Phillips Find**

## First gold expected in Q1 2025

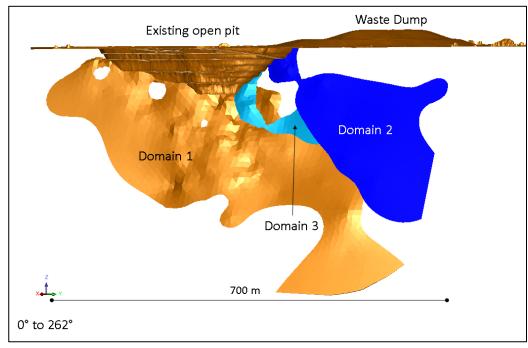
- Development and mining of two open pits at Philips Find commenced, under Joint Venture (JV) Agreement with mining specialists BML Ventures Pty Limited (BML)
- Equipment mobilisation, site establishment and mining approvals completed in December 2024
- Grade control drilling, pre-strip and mining of cutbacks to two existing pits underway at Newhaven and Newminster.
- Low financial risk JV structure with BML to fund all project costs and undertake all management, technical, operational and maintenance roles.
- Greenfields toll milling agreement in place for Phillip's Find:
  - Up to 200kt of ore processed at FMR Investments (FMR)'
    Greenfields mill over a period of five months starting in
    February 2025
- First gold pour on track from Phillips Find for March quarter 2025



# Penny's Find PFS

## Robust cashflows from a development-ready gold asset

- PFS completed for Penny's Find, utilising underground mining methods outlines a financially viable project:
  - Underground mine design and schedule producing 329.9kt at a fully diluted grade of 3.2g/t Au for 33.5koz over an approximate 23 month mine life
  - Metallurgical recovery of 88.9% produces 29.8koz recovered under an assumed third-party toll milling arrangement in the region
  - Project generates \$24.0M in free cash flow (after capital) at a gold price of A\$3,600/oz
- Maiden Ore Reserve declared, constituting 99.7% of the production target, currently stands at 328.3 kt @ 3.2 g/t Au containing 33.4 koz Gold
- Penny's Find fully permitted with all statutory approvals in place




Resource category	Tonnes (kt)	Au (g/t)	Gold metal (Oz)
Indicated	305	5.19	51,000
Inferred	123	3.02	12,000
Total	429	4.57	63,000



# Poseidon's Black Swan processing facility

2.2Mtpa processing facility strategically located ~40km north of Kalgoorlie

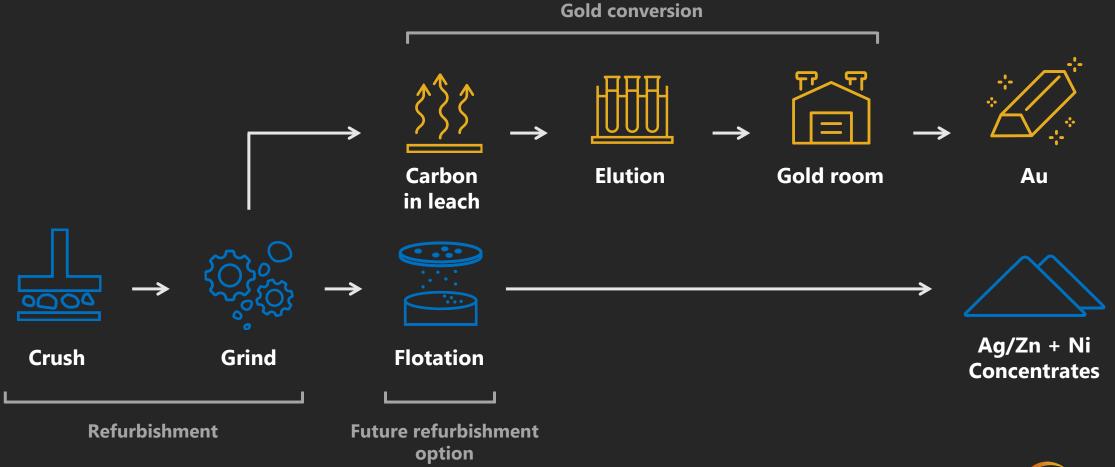


- 2.2Mtpa processing facility (C&M) and associated infrastructure with optionality for an initial 1.0 – 1.5Mtpa throughput
- Black Swan concentrator readily amenable to processing gold through cost-effective refurbishment and addition of new CIL circuit
- All requisite mining, regulatory and environmental approvals in place
- Dedicated grid power and water access
- Proximal to >1Moz gold resources and existing high-grade nickel along with several prospective greenfields targets<sup>(1)</sup>
- Strategically located within 40km of Kalgoorlie; easy access to labour, spares and consumables



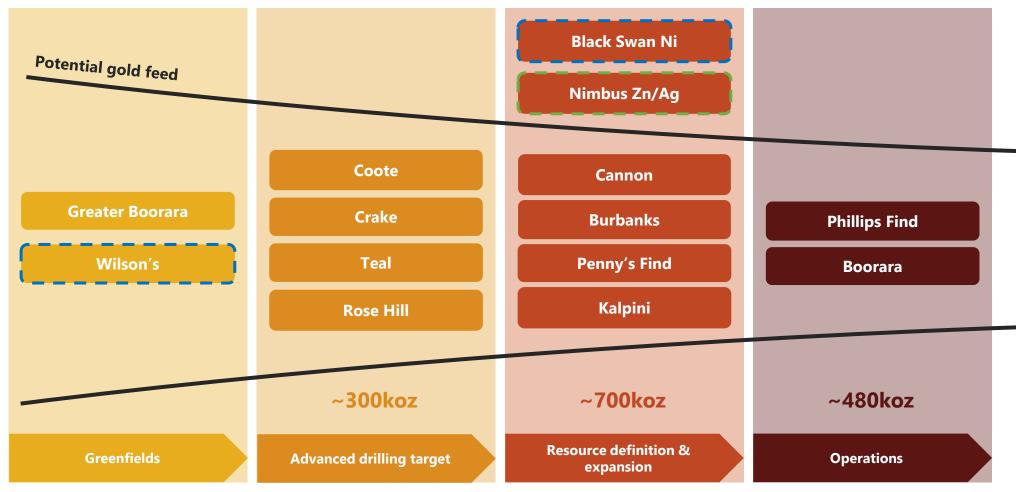
# Poseidon's Black Swan process facility

Existing flotation circuit and planned changes to facilitate gold production



# Strong pipeline to support Black Swan

Horizon's 30Mt of existing gold Resources with ~50,000m of drilling budgeted in FY25/26<sup>1</sup>



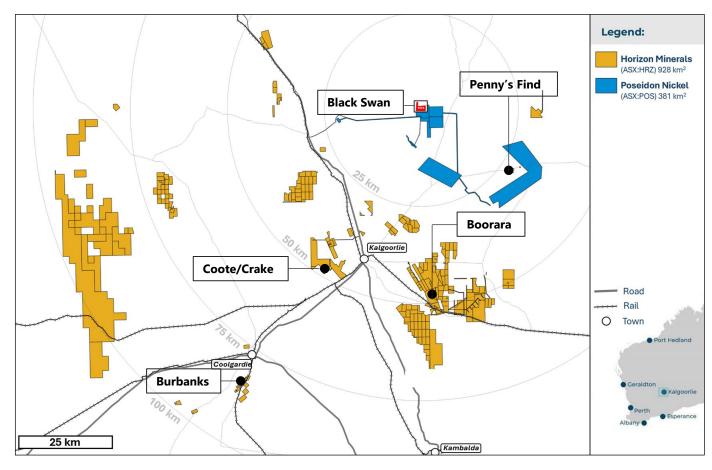


Poseidon project

# Reinvigorated exploration strategy

## Clear focus on improving Resource confidence and growing mineable ounces

- Resources of 1.8Moz on prolific geological structures around Kalgoorlie / Coolgardie
- Stronger balance sheet will enable faster Resource growth and increased Resource confidence as part of building a robust initial five-year mine plan
- Key targets for 2025 drilling include:
  - Burbanks
  - Greater Boorara
  - Poseidon greenfield gold targets near Black Swan (i.e. Wilson's)
  - Coote, Crake, Penny's Find and Kalpini
- Resource definition and extensional drilling budget of ~50,000m planned in FY25/FY26<sup>1</sup>





# **Burbanks** project

### Significant Resource upside to be unlocked from a key cornerstone asset with scale and grade

- Located on a granted mining lease 9km south of Coolgardie
- Supported by a network of existing infrastructure including grid power and sealed roads
- Historic production estimated at +420koz
- Combined MRE of 465.5koz @ 2.80g/t Au
- Large scale 297.6koz open pit and high-grade underground (4.4g/t Au)
- Only 30% of mineralised strike tested above 500m with significant potential for extension
- Minimal drilling completed since 2022
- Last Resource update added 188koz from 10,000m of drilling
- Major extensional drill program (~20,000m) planned to start in early 2025¹ and deliver a material uplift in mineable Resources to support the Black Swan fiveyear initial mine plan



#### **Burbanks Mineral Resource Estimate**

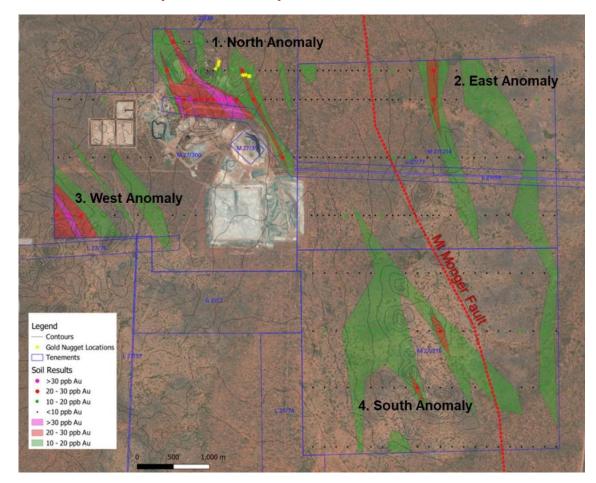
Resource		Indicated				Inferred		Total		
Category	Cut-off	Mt	Au g/t	Oz	Mt	Au g/t	Oz	Mt	Au g/t	Oz
Burbanks OP	0.5	1.43	2.00	92,780	3.43	1.90	204,870	4.86	1.90	297,650
Burbanks UG	2.5/2.0	0.12	4.30	16,730	1.07	4.40	151,190	1.19	4.40	167,920



# Poseidon's Black Swan – gold prospectivity

## Untested gold anomalies emerging adjacent to the process plant infrastructure

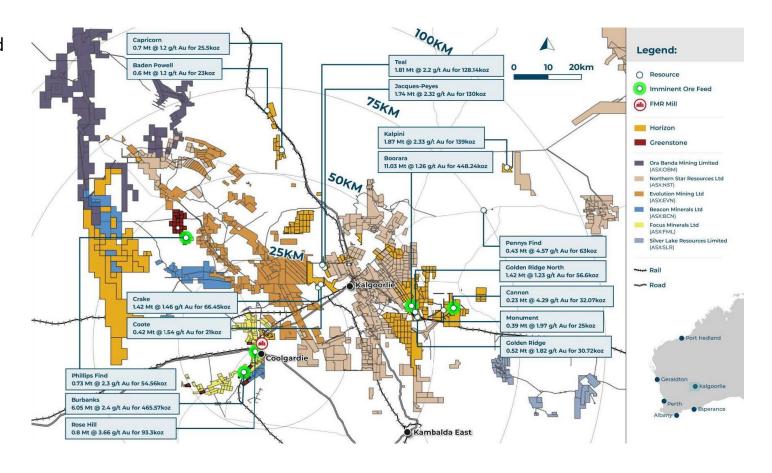
- Limited previous gold focused exploration in the area only 5% of drill assays have tested for gold
- Drill intersections grading up to 6.41g/t Au
- Wide spaced soil sampling program completed over the entire Black Swan tenement package in August 2024
- Numerous gold nuggets located
- Identified a new 6.5km long gold trend around Black Swan
- The most coherent anomaly, located at Wilson's (North Anomaly), is 1.4km by 1km in size and immediately north of the existing nickel mines and associated infrastructure
- Infill sampling results awaited to refine high priority targets for drilling in early 2025
- Maiden drilling of untested gold targets at Black Swan within the next 12 months as part of 10,000m of proposed greenfields drilling over 2025/26<sup>1</sup>





# Platform for regional consolidation

- >1Moz of gold resources in region are without a clear processing solution
- Opportunities for non-producers to access third party gold processing infrastructure in the WA Goldfields is becoming increasingly difficult
- Conversion of a 2.2Mtpa processing facility to gold production has potential to unlock stranded gold resources in the region
- Potential to partner with third parties via joint venture, toll milling, and ore purchase arrangements
- Further scope to unlock value through asset sales or corporate transactions
- Horizon will assess these opportunities to add mine life which are accretive to Horizon shareholders



# **Operational timeline**

Indicative timeline of upcoming cash flow and pathway to gold from Black Swan

Target key workstreams		20	25		2026			
(Forward 18 months)	Q1	Q2	Q3	Q4	Q1	Q2	Q3	Q4
Boorara	First Go	ld Production A	chieved					
Phillips Find	<b>(</b>	<b>Toll Treatment</b>	– First Gold Pro	duction				
Potential toll treatment/ore sales								
Completion of Poseidon Merger								
Black Swan conversion studies								
Black Swan refurb & conversion work								
Resource extension drilling								
Mining studies								
Black Swan gold processing							First Gold Produ	ction 🍑



## **Horizon Mineral Resource Estimate**

## Gold deposits

Postant	Cutoff		Measured			Indicated			Inferred			Total	
Project	Au g/t	Mt	Au g/t	Oz	Mt	Au g/t	Oz	Mt	Au g/t	Oz	Mt	Au g/t	Oz
Boorara OP	0.5	1.12	1.22	44,000	6.85	1.28	281,000	2.56	1.26	103,000	10.53	1.27	428,000
Burbanks OP	0.5	-	-	-	1.43	2.00	92,780	3.43	1.90	204,870	4.86	1.90	297,650
Burbanks UG	2.5/2.0*	-	-	-	0.12	4.30	16,730	1.07	4.40	151,190	1.19	4.40	167,920
Phillips Find OP	0.5	-	-	-	0.54	2.40	41,650	0.19	2.10	12,700	0.73	2.30	54,360
Phillips Find UG	2	-	-	-	-	-	-	0.03	2.30	210	0.03	2.30	210
Golden Ridge	1	-	-	-	0.47	1.83	27,920	0.10	1.70	2,800	0.52	1.82	30,720
Golden Ridge North	0.8	-	-	-	0.65	1.15	24,260	0.77	1.30	32,340	1.42	1.23	56,600
Cannon UG	1	-	-	-	0.19	4.80	28,620	0.10	2.30	3,450	0.23	4.29	32,070
Monument	0.5	-	-	-	-	-	-	0.92	1.11	33,000	0.92	1.11	33,000
Pinner	0.5	-	-	-	0.06	1.02	2,091	0.27	1.25	10,753	0.33	1.21	12,844
Pennys Find	1.5	-	-	-	0.30	5.19	51,000	0.12	3.00	12,000	0.43	4.57	63,000
Kalpini	0.8	-	-	-	1.40	2.43	108,000	0.50	2.00	31,000	1.87	2.33	139,000
Rose Hill UG	2	-	-	-	0.33	4.50	47,100	0.20	4.80	27,800	0.51	4.60	74,900
Rose Hill OP	0.5	0.19	2.00	12,300	0.09	2.00	6,100	-	-	-	0.29	2.00	18,400
Jacques-Peyes	0.8	-	-	-	0.97	2.59	81,000	0.80	2.00	49,000	1.74	2.32	130,000
Teal	1	-	-	-	1.01	1.96	63,680	0.80	2.50	64,460	1.81	2.20	128,140
Crake	0.8	-	-	-	1.33	1.47	63,150	0.10	1.30	3,300	1.42	1.46	66,450
Coote	1	-	-	-	-	-	-	0.40	1.50	21,000	0.42	1.54	21,000
Capricorn	0.5	-	-	-	-	-	-	0.70	1.20	25,500	0.70	1.20	25,500
Baden Powell	0.5	-	-	-	-	-	-	0.60	1.20	23,000	0.60	1.20	23,000
Total		1.31	1 .34	56,300	15.74	1.85	935,081	13.66	1.85	811,373	30.55	1.84	1,802,764



# **Horizon Ore Reserve Estimate**

#### **Cannon Ore Reserve**

Category	Tonnes	Au (g/t)	Ounces
Proven Reserve	-	-	_
Probable Reserve	135,000	4.1	17,680
Total Reserve	135,000	4.1	17,680

#### **Boorara Ore Reserve**

Location	Reserve Category	Tonnes (Mt)	Au (g/t)	Gold Metal (kOz)
Boorara Open Pit	Proved	636.8	1.25	25.7
	Probable	602.3	1.23	23.8
	Total	1,239.1	1.24	49.5

### **Penny's Find Ore Reserve**

Location	Reserve Category	Tonnes (Mt)	Au (g/t)	Gold Metal (kOz)	
Penny's Find UG	Proven	_	_	_	
	Probable	328.3	3.2	33.4	
	Total	328.3	3.2	33.4	



## **Horizon Mineral Resource Estimate**

## Nimbus silver-zinc project

Nimbus All Lodes (bottom cuts 12 g/t Ag, 0.5% Zn, 0.3g/t Au)

Category	Mt	Ag (g/t)	Au (g/t)	Zn (%)	Ag (Moz)	Au (kt)	Zn (kt)
Measured Resource	3.62	102	0.09	1.2	11.9	10	45
Indicated Resource	3.18	48	0.21	1.0	4.9	21	30
Inferred Resource	5.28	20	0.27	0.5	3.4	46	29
Total Resource	12.08	52	0.20	0.9	20.2	77	104

Nimbus high grade silver zinc resource (500g/t Ag bottom cut and 2,800g/t Ag top cut)

Category	Mt	Ag (g/t)	Zn (%)	Ag (Moz)	Zn (kt)
Measured Resource	-	-	-	-	-
Indicated Resource	0.17	762	12.8	4.2	22
Inferred Resource	0.09	797	13.0	2.2	11
Total Resource	0.26	774	12.8	6.4	33

## **Horizon Mineral Resource Estimate**

Mt Thirsty nickel-cobalt project (50% Horizon)

#### Mt Thirsty (Cut-off Grade 0.25% NiEq%)

Calamana	Tonnes		Grade			Contained Meta	ı
Category	Mt	Ni (%)	Co (%)	Mn (%)	Ni ('000t)	Co ('000t)	Mn ('000t)
Mt Thirsty Main (MTTM)							
Measured Resource	-	-	-	-	-	-	-
Indicated Resource	30.2	0.51	0.10	0.69	154.7	29.3	207.8
Inferred Resource	31.9	0.35	0.03	0.24	110.4	9.3	76.6
Total Resource	62.1	0.43	0.06	0.46	265.1	38.5	284.4
Mt Thirsty North (MTTN)							
Measured Resource	-	-	-	-	-	-	-
Indicated Resource	-	-	-	-	-	-	-
Inferred Resource	4.2	0.43	0.05	0.29	17.9	2.0	11.8
Total Resource	4.2	0.43	0.05	0.29	17.9	2.0	11.8
TOTAL RESOURCE	66.2	0.43	0.06	0.45	283.0	40.5	296.2

## Mineral Resource & Ore Reserve disclosure

### Confirmations

#### Horizon's Gold Mineral Resources

The information in this announcement that relates to Horizon's exploration results and Mineral Resources estimates is extracted from and was originally reported in Horizon's ASX announcements "Intermin's Mineral Resources Grow 30% to over 560,000 Ounces", (ASX:IRC) (Teal) dated 19 September 2018, "Gold resources increase to 1.24moz" (Coote, Capricorn, Baden Powell) dated 28 September 2022, "Rose Hill firms as quality high grade open pit and underground gold project" dated 8 December 2020, "Pennys Find Resource Update" dated 29 December 2023, "Updated Crake Resource improves in quality" dated 7 September 2021, "Jacques Find- Peyes Farm Mineral Resource update" dated 15 September 2021, "Asset Swap with Northern Star Completion", dated 20 December, 2019, "Investor Presentation June 2022", 31 May 2022, "Maiden Resources for Monument and Golden Ridge North", 19 July 2023, "Kalpini Gold Project Mineral Resource Update" dated 28 September 2021, "Group Minerals Resources Statement" dated 25 July 2024, each of which is available at www.asx.com.au.

Horizon's Minerals Resources at Burbanks were originally reported by Greenstone Resources (GSR) in "Global Gold Resource Increases 57% to 520,134oz", on 5 July 2023. Horizon Minerals resources at Phillips Find were originally reported by Greenstone Resources (GSR) in "Interim Update Increases Resource by 128% to 332,114oz", on 20 September 2022.

Horizon confirms that it is not aware of any new information or data that materially affects the information included in the original market announcements and that all material assumptions and technical parameters underpinning the estimates in those announcements continue to apply and have not materially changed. Horizon confirms that the form and context of the Competent Person's findings in relation to those Mineral Resources estimates or Ore Reserves estimates have not been materially modified from the original market announcements.

#### **Non-gold Mineral Resources**

The information is this Presentation that relates to Horizon's exploration results and Mineral Resources estimates on the Nimbus Silver Zinc Project is extracted from and was originally reported in Intermin's and MacPhersons' ASX Announcement "Intermin and MacPhersons Agree to Merge – Creation of a New Gold Company Horizon Minerals Ltd" dated 11 December 2018 and in MacPhersons' ASX announcements "Quarterly Activities Report" dated 25 October 2018, "New High Grade Nimbus Silver Core Averaging 968 g/t Ag" dated 10th May 2016 and "Nimbus Increases Resources" dated 30th April 2015, and "Group Mineral Resources Statement - Amended", 1 August 2024, each of which is available at www.asx.com.au.

Horizon's Mineral Resources at Mt Thirsty were originally reported by Greenstone Resources (GSR) in "Mt Thirsty Mineral Resource Increases by Over 145%", on 26 April 2023.

Horizon confirms that the form and context of the Competent Person's findings in relation to those Mineral Resources estimates have not been materially modified from the original market announcements.

#### **Gold Ore Reserves**

The information in this report that relates to Horizon's Ore Reserves is extracted from and was originally reported in Horizon's ASX announcements "Positive Results for Cannon Underground Gold Project and Feasibility Study Update", (ASX:HRZ) (Cannon) dated 29 March 2022, "Boorara Ore Reserve Supports Development" (Boorara) dated 1 August 2024 and "Pennys Find Prefeasibility and Ore Reserve", (Pennys Find) dated 18 December 2024, each of which is available at www.asx.com.au.

Horizon confirms that it is not aware of any new information or data that materially affects the information included in the original market announcements and that all material assumptions and technical parameters underpinning the estimates in those announcements continue to apply and have not materially changed. Horizon confirms that the form and context of the Competent Person's findings in relation to those Mineral Resources estimates or Ore Reserves estimates have not been materially modified from the original market announcements.

## Mineral Resource & Ore Reserve disclosure

### Confirmations

#### **Poseidon Nickel's Mineral Resources**

The information in this presentation that relates to Geology and Mineral Resources is based on information compiled and/or reviewed by Mr John Hicks, who is a Member of the Australasian Institute of Mining and Metallurgy. Mr Hicks has sufficient experience which is relevant to the style of mineralisation and the deposit under consideration, and to the activity which he is undertaking to qualify as a Competent Person as defined in the 2012 edition of the Australasian Code for Reporting of Exploration Results, Mineral Resources and Ore Reserves (the JORC Code). Mr Hicks is Chief Geological Consultant of the Company. Mr Hicks is taking responsibility for the quality of the resource estimation data and the collection and processing of the 2023 resource estimation data. Details for the Competent Persons responsible for the individual Mineral Resource estimates are disclosed in the respective Mineral Resource estimates contained in the report.

The information in this presentation that relates to open pit mining methods and open pit Ore Reserve is based on information compiled and/or reviewed by Mr Craig Mann, who is a Member of the Australasian Institute of Mining and Metallurgy. Mr Mann has sufficient experience which is relevant to the mining methods and modifying factors under consideration, to qualify as a Competent Person as defined in the JORC Code. Mr Mann is a full-time employee of Entech Pty Ltd. Mr Mann has consented to the inclusion in the report of the matters based on his information in the form and context, which it appears.

The information in this presentation that relates to underground mining methods and underground Ore Reserves for Silver Swan and Golden Swan is based on information compiled and/or reviewed by Mr Charles Walker, who is a Member of the Australasian Institute of Mining and Metallurgy. Mr Walker has sufficient experience which is relevant to the mining methods and modifying factors under consideration, to qualify as a Competent Person as defined in the JORC Code. Mr Walker is a full-time employee of Entech Pty Ltd. Mr Walker has consented to the inclusion in the report of the matters based on his information in the form and context, which it appears.

The information in this report which relates to the Lake Johnston Mineral Resource is based on, and fairly represents, information compiled by Mr Steve Warriner, Chief Geologist, who was a full-time employee at Poseidon Nickel, and is a Member of The Australian Institute of Geoscientists and Mr David Reid who was a full-time employee of Golder Associates Pty Ltd and is a Fellow of the Australasian Institute of Mining and Metallurgy. Steve Warriner and David Reid have sufficient experience which is relevant to the style of mineralisation and the deposit under consideration, and to the activity which they are undertaking to qualify as a Competent Person as defined in the 2012 edition of the Australasian Code for Reporting of Exploration Results, Mineral Resources and Ore Reserves (the JORC Code). Mr Warriner and Mr Reid consented to the inclusion in the report of the matters based on his information in the form and context, which it appears.

The information in the updated Gold Tailings Project which relates to Mineral Resources is based upon details compiled by Ian Glacken, who is a Fellow of the Australasian Institute of Mining and Metallurgy and the Australian Institute of Geoscientists. Ian Glacken is an employee of Optiro Pty Ltd and has sufficient experience which is relevant to the style of mineralisation and the deposit under consideration, and to the activity which he is undertaking to qualify as a Competent Person as defined in the 2012 edition of the Australasian Code for Reporting of Exploration Results, Mineral Resources and Ore Reserves (the JORC Code). Mr Glacken consented to the inclusion in the report of the matters based on his information in the form and context, which it appears.

The Company is not aware of any new information or data that materially affects the information in the relevant market announcements. All material assumptions and technical parameters underpinning the estimates in the relevant market announcements continue to apply and have not materially changed. The Australian Securities Exchange has not reviewed and does not accept responsibility for the accuracy or adequacy of this release.

For Poseidon Nickel's full Resource and Reserve Tables refer to the Company website, www.poseidon-nickel.com.au.



